Parts List DOVER

COMMERCIAL SUPER-SIX



JULY 1929

SERIAL NO. 10001 AND UPWARD

HUDSON MOTOR CAR COMPANY DETROIT, MICHIGAN, U. S. A.

PARTS LIST

DOVER

JULY 1929

IMPORTANT

The use of genuine Dover parts will insure the satisfactory operation of your car.

There are Hudson-Essex distributors and dealers in all principal cities and towns, who will supply genuine Dover parts.

Hudson Motor Car Company
DETROIT, MICHIGAN

Warranty

The factory obligation with respect to replacement of alleged defective parts is fully covered by our warranty as follows:

"We warrant each new vehicle manufactured by us, whether passenger car or commercial vehicle, to be free from defects in material under normal use and service, our obligation under this warranty being limited to making good any part or parts thereof which shall, within ninety (90) days after delivery of such vehicle to the original purchaser, be returned to us with transportation charges prepaid, and which our examination shall disclose to our satisfaction to have been thus defective.

"This warranty is expressly in lieu of all other warranties expressed or implied, and of all other obligations or liabilities on our part, and we neither assume nor authorize any other person to assume for us any other liability in connection with the sale of our vehicles.

"This warranty shall not apply to any Dover commercial car which shall have been repaired or altered outside of our factory in any way so as, in our judgment, to affect its stability or reliability, or which has been subject to misuse, negligence, or accident, or which shall have been operated at a speed exceeding the factory rated speed, or loaded beyond the factory rated load capacity.

"We make no warranty whatsoever in respect to tires, rims, ignition apparatus, tops, upholstery, horns, or other signaling devices, batteries, speedometers, or other trade accessories."

HUDSON MOTOR CAR COMPANY Detroit, Michigan

The factory does not participate in any labor costs incident to the replacement of parts under the warranty. The warranty under which Dover commercial cars are sold will be interpreted by the Distributor or Dealer from whom the vehicle was purchased.

INSTRUCTIONS FOR ORDERING PARTS

- 1-Order parts through the nearest Distributor or Dealer.
- 2-Always give PART NUMBER and NAME of each part ordered.
- 3-Mail and Parcel Post orders should be accompanied by an amount sufficient to cover POSTAGE.
 - 4—Specify how shipments are to be made.
- 5-Orders for parts should be written separately from correspondence pertaining to other matters.

TELEGRAPH CODE

To save expense, to expedite ordering and for your convenience, we list below a brief General Code covering miscellaneous instructions, questions and answers relative to the shipment of parts:

Sultex—Ship to me (us) by express.

Sulwire—When and how did you ship parts

called for in my (our) telegram of

Sulkate—Ship to me (us) by freight.

Sultwich—When and how will you ship parts

Sultwich—When and how will you ship parts

called for in my (our) telegram of

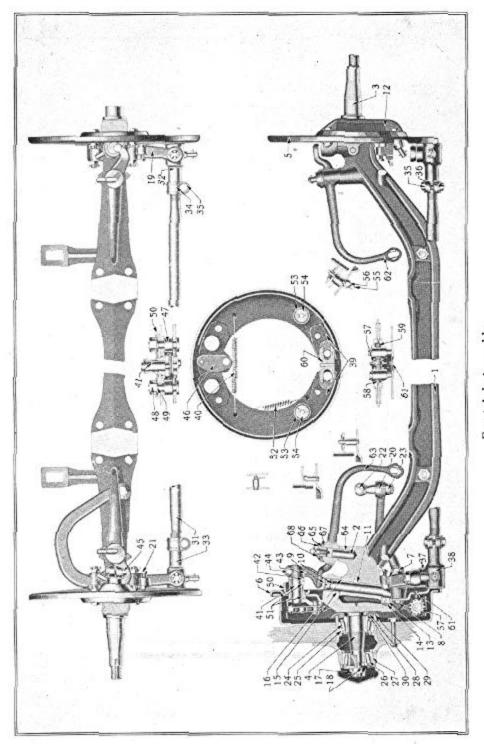
Sulteen—When and how will you ship parts called for in my (our) letter of.....

INDEX

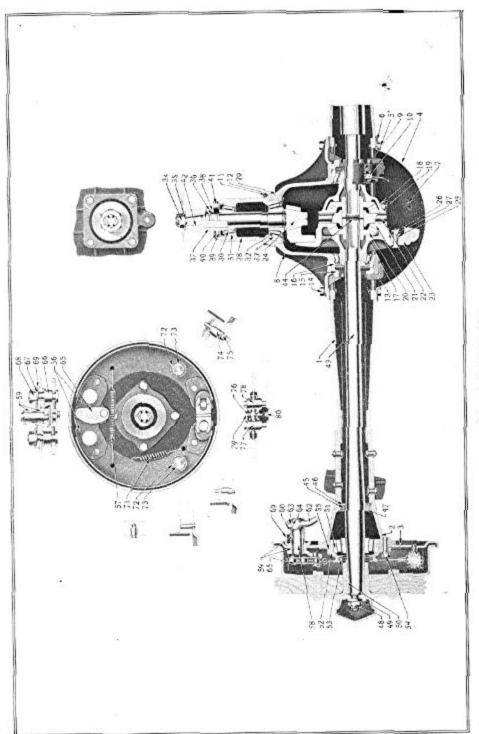
Pag	ge No
Accelerator.	. 2
Accessories	. 3
Axle—front	_
Axle—rear	. 7-
Battery Suspension	. 1
Rade Danta	. 9
Bonnet.	
Braker-tront.	
Brakes—rear	9 1
Bumpers Carburetor	
Clutch	
Controls	26-2
Brake Control	
Carburetor Gas Control Hand Control Levers (Gear Shift and Hand Brake)	. 1
Hand Control Levers (Gear Shift and Hand Brake)	20 1
Pedal Control (Clutch and Brake)	
Deag Link	- 3
Fenders	
Fan Floor Mats and Pads	
Floor Mats and Pads	
Frame	
Carolina Tank	
Horn	
Instruments and Mountings.	
Oil Pressure Gauge	
Instrument Lamp	
Shutter Control Gasoline Gauge	
Ammeter,	
Speedometer	9
I ameno	
Motor	.14-
Oil Reservoir Croup	
Oil Reservoir Group Camshaft and Crankshaft	
Flywheel	
Flywheel Timing Sprockets and Chain	
Generator Drive Shaft Group	
Generator Coupling	
Distributes Drive Shaft Crown	
Oil Pump Group.	20-
Cylinder	
Exhaust Manifold	
Piston	
Connecting Rod. Valve and Tappet Group	
Cylinder Head	
Cylinder Side Plate.	
Front Cover	
Motor Support Plates	
Cylinder Stude, Nuts and Plugs	14
Muffler and Exhaust Pips	. +
Radiator	100
Rims—Demountable	11.1
Running Roards	
Splash Guards	
Springeunfront	
Springs-rear	
Starting Crank	. +
Starter Button and Wire	22
Steering Gear	1 334
Tipe Carrier	A. 4.
Tools	200
Transmission	55 j
Universal Joints and Propeller Shaft	10
Vacuum Tank Connections and Gazotine Pipes Wheels—front	9.
Wheels—rear.	
Wiring	1. 1.
Willing)	39

FRONT AXLE

			PRONI AALE			
Illus No.		irt io.	Description	Specifications	C	er ar
	CX					1
1	CX		FRONT AXLE ASSEMBLY. FRONT AXLE CENTER ASSEMBLY. Taper pin.			1
2	GZ .	18974	Taper pin	No. 4x1 1		2
			STEERING SPINDLE			
3	BX (21977	SPINDLE AND BUSHING ASSEMBLY-R. H.			1
4	BX		SPINDLE AND BUSHING ASSEMBLY-L. H.			î
5		64360	BACKING PLATE ASSEMBLY—R. H.			1
6	BX	64361	BACKING PLATE ASSEMBLY—L. H. Nut			1
7	BZ	3488	Nut	7/16'-20x29/64"	147	B
8		70298	Bolt. Bolt	7/16 -20x1 -	4-4	4
8 9		70299 70439	Welch plug	2 (16 -20x2-11)16		4
		70626	Welch plug	1.4		2
10		63190	Pivot pin		110	2
	BX	64271	Piyot pin			2
11		83199	Pivot pin lack			2
11.00		18108	Grease nipple pipe extension		+++	2
12		62830	Spindle dust shield			2 2
13		70110 62735	Bearing Spindle bearing dust shield			2
15		63194	Bushing—upper			2
		63853	Bushing—lower			2
16		63201	Bushing—lower Shim.	.010' thick		4
16		63200	Shim	005" thick		4
17		70294	Nut-spindle		0.11	2
18		62714 62706	Washer—spindle nut Steering arm—R, H.			í
20		62707	Steering arm—I. H.			i
21		70333	Steering arm—L. H. Bolt	5/16"-18x1 1		2
	BX	122	BoltNut	.5/16"=18x5/16"		2
22		60206	Steering arm ball			2
23	BZ	72	Steering arm ball nut			2 2
	BZ	18108	Grease nipple pipe extension	1117.1111.44.41.4.4.111		2
			FRONT WHEEL BEARINGS			
		18248	BEARING ASSEMBLY—inner	Timber No. 2554 352	40.	2
24		18272	Cone and rollers—inner bearing	Timken No. 2554		2
25		18271	Cup—inner bearing.	Timken No. 2520		2
.50		18349	BEARING ASSEMBLY—outer	Timken No. 2382-232	00	2
26		18274	Cone and rollers—outer bearing. Cup—outer bearing	.Timken No. 2382		2
27	D.7	18273	Cup—outer bearing	Timken No. 2329		2
28 29	BZ.	60522	Dust washer Dust washer relainer—inner	.Felt.,	20.00	
30	BZ	60523	Dust washer retainer—outer			2
50		00000				
	700000		TIE ROD			
33		63636 63781	TIE ROD ASSEMBLY (Includes streeting arm balls).		****	1
31		63791	Tie rod ancket complete-R. H. (Includes steerin	# 1		•
7722			Tie rod Tie rod socket complete—R. H. (Includes steerin arm ball)			1
33	BX	63796	Tie red socket complete—L. H. (Includes steerin arm ball)	•		1
34	BX	63663	Tie rod socket clamp.			2
35	BX	70560	Tie rod socket clamp bolt			2
36	BZ.	62	Tie rod socket clamp bolt nut			2
37	BZ	63783	Tie rod hall dust cover assembly			2
38	BZ	63784	Tie red ball dust cover retainer		* 1 + 1	2
			FRONT BRAKES			
						357
39		63994	BRAKE SHOE ASSEMBLY (2 shoes)			2
40	BX	62930	Brake shoe retracting spring Camshaft and crank assembly			2
41		63389	Camshaft dust shield			
43		63984	Brake crank lever—L. H.			
	BX	63985	Brake grank lever-R. H			- 1
44	BX	70361	Brake grank lever clamp bolt			2
45		611	Brake crank lever clamp bolt nut			2
46		64336 63986	Cam plate and blocks assembly Reinforcement plate and anchor pin assembly			2
47		398	Anchor Bin nut			4
40	51	930	amount put manner of the control of		3350	(Š)



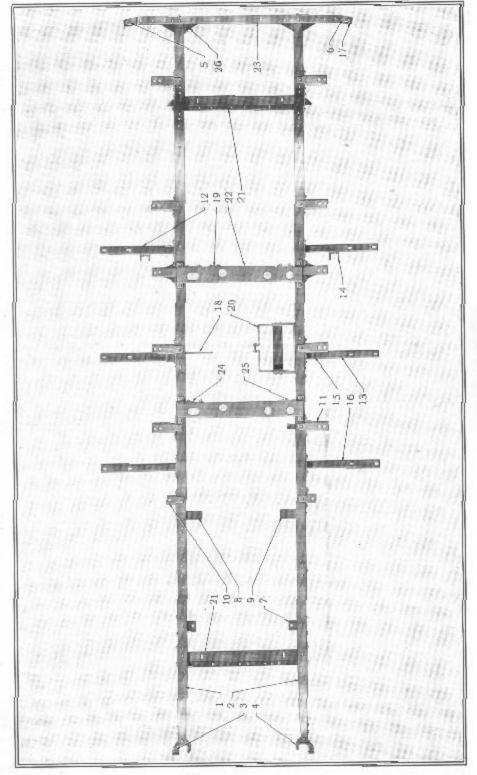
			FRONT BRAKES-Continued		
Illus No.		No.	Description	Specifications	Per Car
49 50 51 52 53 54 55 56 67 68 67 68	BXX	70532 63955 30871 63962 63963 63977 31613 31912 64309 62 63975 63976 64273 64272 64274 62739 62740	Anchor pin shakeproof lockwasher Carrier bracket assembly Carrier bracket desembly Carrier bracket bushing Backing plate assembly—R. H. Backing plate assembly—L. H. Brake shoe silencing spring. Brake shoe spacer pin and eccentric washer. Brake shoe spacer pin spring. Eccentric assembly Eccentric assembly Adjusting screw assembly. Adjusting screw pivot nut—L. H. Adjusting screw pivot nut—R. H. Adjusting screw pivot nut—R. H. Adjusting screw spring (flat) Adjusting screw pivot nut—R. H. Brake operating lever—R. H. Brake operating lever—L. H. Brake operating lever pivot pin. Brake operating lever take-up spring Brake operating lever dust shield Brake operating lever dust shield Brake operating lever dust washer (leather)		2244112222
			REAR AXLE		
	CY	63607	REAR AXLE ASSEMBLY	. 5-6/10 to 1	. 1
			HOUSING		
1 2 3 4 5 6 7	CY BY BY BY BY BY BY BM	64422 62697 62698 545 63609 63610 564 60505 1157 2655 322	HOUSING ASSEMBLY Brake spider—R. H. Brake spider—L. H. Rivet—button head Brake dust shield assembly—R. H. Brake dust shield assembly—L. H. Rivet—button head Cover—housing Cap screw—housing cover Gasket—housing cover Pipe plug—housing cover	5/16'x1' ?g'x?g' %g'-16x%g' hex.	1 12 1 1 8 1 10 10 11 11 11 11 11 11 11 11 11 11 1
		*****	DIFFERENTIAL AND CARRIER		
8 9 10 11 42 13 14 15 16 17 18 19 20 21 22 23 24 25 27	BM	60209 2655	CARRIER AND GEAR SET ASSEMBLY CARRIER AND CAP ASSEMBLY (less gears) Cap serew—bearing cap Stud—carrier to pinion housing Nut—carrier to pinion housing stud Lock—bearing adjusting nut Gasket—differential carrier Cap seriew—carrier to housing Adjusting nut—carrier bearing Bearing—differential Cone and rolls—differential bearing Cup—differential bearing Cup—differential bearing Case—assembly—R. H. and L. H. Stud—differential case Nut—case stud Gear—differential Pinion—differential Pinion—differential Spider Drive gear Drive gear Drive gear Nut—drive gear bolt Lock plate—drive gear bolt nut	7/16'-14x1'\(\frac{3}{4}\)' square. \(\frac{1}{4}\)' -16x1-21'/32'' \(\frac{3}{4}\)' -16x1'' hex. \(\frac{3}{4}\)' -16x1' Timken No. 336 & 332 Timken No. 3320 \(\frac{1}{4}\)' -24x\(\frac{3}{4}\)' -16x2'\(\frac{3}{4}\)' \(\frac{3}{4}\)' -24 castle \(\frac{1}{4}\)' teeth	1 4 4 4 2 2 1 1 4 4 4 2 2 1
			PINION HOUSING		
29 29	BY	62355 60492 60494 18253	PINION SHAFT HOUSING ASSEMBLY (Includes bearing cups) Shim—pinion shaft housing Shim—pinion housing Bearing—pinion front	5-6/10 to 1	. 1 req. req. &



			PINION HOUSING-Continued		
Illus No.	. 1	Part No.	Description	Specifications	Per Car
30		18280	Cone and rolls—pinion front bearing Cup—pinion front bearing Bearing—pinion rear Cone and rolls—pinion rear bearing Cup—pinion rear bearing	Timken No. 2691V	1
31		18279	Cup-pinion front bearing	. Timken No. 2620	1
111		70089	Bearing—pinion rear	Timken No. 3188 & 3120	0 1
32		70094	Cone and rolls—pinion rear bearing	Timken No. 3188	. 1
34	BY	70436	Nut—pinion	%-18 castle	i
35	BM	9553	Washer-pinion nut	21/32'x1 1/8' plain	i
36	BY	60501	Lock-pinion adjusting nut	1/16" thick, 2" O. D	1 2
37 38	BY	61258 62116	Lock nut—pinion adjusting nut		. 1
39	BY	60498	Dust washer	Felt	: i
40	BY	60503	Retainer—pinion dust washer		. 2
41	BY		Dust collar—pinion	*******	. 1
42	BY	60538	Cup—pinion rear bearing Nut—pinion Washer—pinion nut Lock—pinion adjusting nut Lock nut—pinion adjusting nut ADJUSTING NUT ASSEMBLY Dust washer Retainer—pinion dust washer Dust collar—pinion Key—pinion shaft to flange		. 1
			DRIVE SHAFT		
43		61246	DRIVE SHAFT ASSEMBLY		
44	BY	60496 51701	Thrust button		. 2
46	RY	51677	Felt washer. Rotainer—inner for felt washer.		2
47	BY	51677 51678 12172	Retainer—outer for felt washer		2 2
48	BM	12172	Nut-wheel to shaft	%"—18 castle	. 2
49 50	BZ	18257 51646	Retainer—outer for felt washer Nut—wheel to shaft Washer—drive shaft nut Key—wheel to shaft		2
		31040			
51		55109	REAR WHEEL BEARINGS BEARING ASSEMBLY	Timber No. 415TV A	
31		33109	BEARING ASSEMBLY Cone and rolls Cup BEARING ADJUSTING CAP ASSEMBLY (Includes bearing cup and felt washer)	412A	. 2
		52146	Cone and rolls	Timken No. 415TV	. 2
		12346	Cup	Timken No. 412A	. 2
52	BY	62748	BEARING ADJUSTING CAP ASSEMBLY (Includes	Bourseau de Branco de comunicación de la comunicaci	
53	BY	60491	Felt washer—adjusting can		2
54	BZ	394	Bolt-adjusting cap	34"-16x ¼"	. 8
55	BY	60497 60488	Felt washer—adjusting cap. Bolt—adjusting cap. Shim—adjusting cap. Shim—adjusting cap.	005' thick As	req.
55	ы	60465	Shim—adjusting cap		req.
			REAR WHEEL BRAKES	1	
56	BX	63994	BRAKE SHOE ASSEMBLY (set 1 wheel)		. 2
57		62930	Brake shoe retracting spring		. 2
58	BX				
59 60	BX		Camshaft bushing. Camshaft dust shield. Camshaft dust shield. Brake crank lever—L. H. Brake crank lever—R. H. Brake crank lever clamp bolt. Brake crank lever clamp bolt. Camshaft and crank lever clamp bolt. Camshaft and blocks crankles.		2
62	BY	62947	Brake crank lever—L. H.		. 1
	BY	62948	Brake crank lever—R. H.		. 1
63	BX		Brake crank lever clamp bolt	****	. 2
64 65	BR	611 64336	Brake crank lever clamp bolt nut		. 2
66	BX	63986	Reinforcement plate and anchor pin assembly		. 5
67	BX	70532	Anchor nin shakenroof lockwasher		
68	BT	398	Anchor pin nut Carrier bracket assembly Backing plate assembly—R. H. Backing plate assembly—L. H.		. 4
69	BX	63959 64362	Carrier bracket assembly		1
***		64363	Backing plate assembly—L. H.		i
71	BX	63977	Brake shoe silencing spring		2
72	BX		Brake shoe silencing spring Brake shoe spacer pin washer Brake shoe spacer pin spring Eccentric assembly	3 = 1 × 1 × 1 = 1 × 1 × 1 × 1 × 1 × 1 × 1	4
73 74	BX	31912 64309	Brake shoe spacer pin spring		4
75	BZ	62	Eccentric assembly		. 2
76	BX	63956	Eccentric nut Adjusting screw assembly Adjusting screw pivot nut—L. H		. 2
77×	BX	63975	Adjusting screw pivot nut-L. H.		1
78 79	BX		Adjusting screw pivot nut—R. H. Adjusting screw spring (plate type)		. 1
80		63974	Adjusting screw cover plate		. 2
			FRONT WOOD WHEELS		
		63568	FRONT WOOD WHEEL ASSEMBLY	; + :::::::::::::::::::::::::::::::::::	. 2
		63574 145	FRONT WHEEL HUB ASSEMBLY Bolt—hub Nut—hub bolt	3/1 16-2 3/10	2
	BZ	70147	Nut-hub holt	%-16x5/16'	16
3.3	CW	63582	Brake drum	78 -10x5/10	2


			FRONT WOOD WHEELS-Conf	tinued	
Illus No.		Part No.	Description	Specifications	Per
	BZ	63580	Oil shield		. 2
	BZ		Brake inspection hole cover		
***	BZ	7819	Brake inspection hole cover		2
		60522	Dust washer		. 2
12.52	BZ	60523 60524	Outer retainer—dust washer		2
***	De	18248	Screw. Dust washer. Outer retainer—dust washer. Inner retainer—dust washer. BEARING ASSEMBLY—inner. Cone and rolls—inner bearing. Cup—inner bearing. BEARING ASSEMBLY—outer. Cone and rolls—outer bearing. Cup—outer bearing. Hub cap.	Timken No. 2554 & 252	0 2
		18272	Cone and rolls-inner bearing	Timken No. 2554	. 2
		18271	Cup—inner bearing	Timken No. 2520	. 2
0.00		18249	BEARING ASSEMBLY—outer	Timken No. 2382 & 232	0 2
* * *		18273	Cup—outer bearing	Timken No. 2320	2
	BZ	63584	Hub cap. Rubber ferrule		. 2
+ - •	BZ	70596	Rubber ferrule	31*	. 2
			REAR WOOD WHEEL	S	
OC.		63569	REAR WOOD WHEEL ASSEMBLY	CALLED THE THE CONTRACT OF A STATE OF THE ST	. 2
	BZ	63576	Hub—rear wheel Bolt—hub Nut—hub bolt	· · · · · · · · · · · · · · · · · · ·	. 2
***	BZ	70147	Nut—hub bolt	93 -16x2-3/16	16
100	CW	63577	Hrake dansa		
	BZ	63581	Oil shield Brake inspection hole cover Scree BEARING ASSEMBLY		. 2
- 17	BZ		Brake inspection hole cover	1/2-20p-3/r	. 2
177	BZ	55109	BEARING ASSEMBLY	Timken No. 415TV &	
			Cone and rolls.	412A	. 2
		52146	Cone and rolls	Timken No. 415TV	. 2
	BZ	12346 63584	Cup	Timken No. 412A	. 2
10.0		70596	Hub cap. Rubber ferrule.		. 2
			DEMOUNTABLE RIM	S	
	cw	63603	RIM ASSEMBLY	20° base	5
	BZ	28417	Lock-rim		. 5
	BZ		Stud—rim lock Clamp—rim		20
	BZ	63605	Bolt—rim clamp		20
	BZ		Nut-rim clamp bolt		. 20
			FRONT SPRINGS (All M	(odels)	
354	CZ	63350	FRONT SPRING ASSEMBLY	8 leaves, 1-21/32" thick	. 2
04009	CZ	63454	FRONT SPRING ASSEMBLY Leaf No. 1 (Includes bushings)	16/9' etr. to frt.; 19	2"
			Leaf No. 2	rear to ctr.	. 2
	CZ	63455	Leaf No. 2	16 4 ctr. to frt.; 19	2
	CZ	63456	Leaf No. 3 (Includes clips)	14' ctr. to frt.: 16'	
			Leaf No. 4	rear to ctr	. 2
11.50		63457	Leaf No. 5 (Includes frt. clip)	to ctr. to frt.; 12' rea	2
7.10		63458	Leaf No. 5 (Includes frt. clip)	rear to ctr. 11	2
17.50	CZ	63459	Leaf No. 6.	rear to ctr.	2
***		63460	Leaf No. 7	rear to ctr.	. 2
		63461		rear to ctr	. 2
3.22	BZ.		Leaf elip—small		
	BZ		Leaf clip—medium		: 4
	BZ	63464	Leaf clip—medium Leaf clip—large Center bolt Nut—center bolt Bushing—front end Bushing—rear end Bolt—front Nut—front bolt Slerve—front bolt	36"-16x236"	. 2
	BM	110	Nut-center bolt	34'-16x 34'	. 2
111		11175	Bushing—front end	*** ** ** *** *** *** **** ***********	. 2
111	BZ	60462	Bolt-front	% -18x3-21/32	. 2
	BM	12172	Nut-front bolt		. 2
	BZ	60444	Sleeve—front bult Shackle bolt. Shackle bolt—thin head Nut—shackle bolt	327 10-012	. 2
	BZ BZ		Shackle bolt—thin head	%'-18x3% *pecial	1
***	BY		Nut-shackle bolt	%'-18x% special	. 4

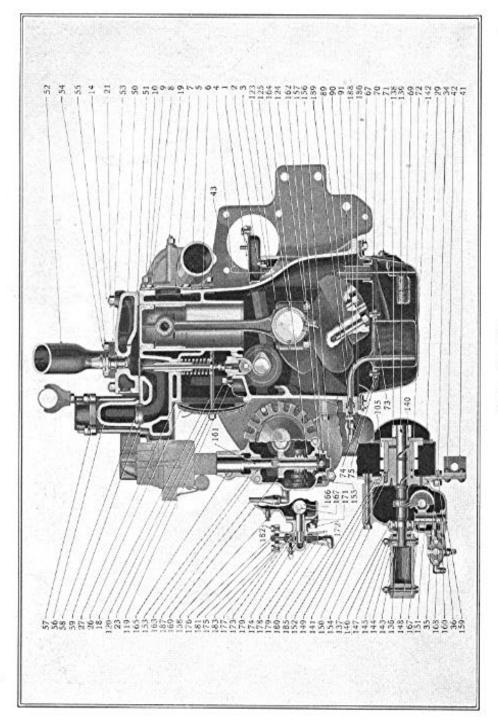
llus	. 1	No.	Description	Specifications	P
	BZ		Shackle—plain		
	BZ	60460	Shackle—tapped Clip Nut—clip Rubber humper		
3	BZ	63414	Clip	"U" holt	*.*
*	BY	3433	Nut-clip		4.1
	BZ	62049	Rubber bumper		
,	BZ	60718	Strap-bumper		
			* REAR SPRINGS (All M		
0	cz	64311	REAR SPRING ASSEMBLY Spring leaf No. 1 Spring leaf No. 2 Spring leaf No. 3 Spring leaf No. 4 Spring leaf No. 5 Spring leaf No. 5	53% Ctr. to Ctr	242
	CZ	64342	Spring leaf No. 1	53 4 Ctr. to Ctr	
4	CZ	64343	Spring leaf No. 2	53 14 long	
	CZ	64344	Spring leaf No. 3	44 le long	
	CZ CZ CZ	64345	Spring leaf No. 4	40° long,	33
	CZ	64347	Spring leaf No. 5	35 14" long	
٠	CZ	64348	Spring leaf No. 7	31' long	33
Č	CZ	64349	Spring leaf No. 8	26 16" long	
	CZ	64350	Spring leaf No. 9	22' long	23
0	CZ	64351	Spring leaf No. 10	17 ½" long	
9	CZ	64352	Spring leaf No. 11		2
-	CZ	64353	Spring leaf No. 12		11
	BZ	64340	Leaf clip—small		0
à.	BZ	64341	Leaf clip—large	******************	11:
	BZ	70629	Center bolt		
	BM	110	Nut—center bolt	34's 14's 1-15/16' plain	
*	BZ	11175 60462	Bushing—spring eye.	5 18v2-21 (32' special	i.
4		12172	Nut-front engine holt	% -18 castle	
	BZ	60444	Sleeve—front spring bolt	.,, se - castro,,,,,,,,,,	18
	BZ	60461	Shackle holt	%"-18x3 %" special	88
	BY	18093	Nut-shackle bolt	%'-18x %' special	
	BZ	60459	Shackle	Plain	
8	BZ	60460	Shackle	Threaded	
,	BZ	64312	Clip—rear spring	"U" bolt	
	BY	3433	Nut-rear spring clip		10
	BZ	60466	Strap—rear spring clip		1.1
	BZ	60467	Spring leaf No. 4 Spring leaf No. 5 Spring leaf No. 6 Spring leaf No. 6 Spring leaf No. 7 Spring leaf No. 8 Spring leaf No. 9 Spring leaf No. 10 Spring leaf No. 11 Spring leaf No. 12 Leaf clip—large Center bolt Nut—center bolt Bushing—spring eye Bolt—spring front end Nut—front spring bolt Slackle bolt Shackle bolt Shackle Shackle Shackle Shackle Shackle Shackle Strap—rear spring clip Strap—rear spring clip Plate—rear spring		13
			FRAME		
	CF	64453	FRAME ASSEMBLY (Domestic only)		44
	CF	64455	FRAME ASSEMBLY-L. H. D. (Export)		
1	CF		SIDE MEMBER ASSEMBLY—R. H. (Domest	ic only)	- 1
2	CF	63677	SIDE MEMBER ASSEMBLY—L. H. (Domest	ic only)	1
	CF	63674 63675	SIDE MEMBER ASSEMBLI -K. H. (Export)		*
d	BZ		Peinforcement-wide member kickun-R	H	*
	BZ	60947	Reinforcement—side member kickup—L.	H	
3	CF	62729	FRAME ASSEMBLY (Domestic only) FRAME ASSEMBLY—L. H. D. (Export) SIDE MEMBER ASSEMBLY—R. H. (Domest SIDE MEMBER ASSEMBLY—L. H. (Domest SIDE MEMBER ASSEMBLY—L. H. (Export) SIDE MEMBER ASSEMBLY—L. H. (Export) Reinforcement—side member kickup—R. Reinforcement—side member kickup—L. Side member brace—R. H. Side member brace—L. H. Front end—L. H. Front end—L. H. Frame rear end assembly—R. H. Frame rear end assembly—R. H. Frame rear end assembly—L. H.		
8	CF	62730	Side member brace—L. H.		1.
3	BF		Front end-R. H.		1.4
4	BF	63628	Front end-L. H.		+ -
5	BZ	61259	Frame rear end assembly—R. H.		10
6	BZ		Frame rear end assembly—L. H	Exert - 2/5	11
	BY	3197 18241	Frame rear end assembly—R. H. Frame rear end assembly—L. H. Rivet Rivet Rivet Rivet Rivet Rivet	5/16 x /8	
	GZ		Direct	7/16' = 15/16'	
	GZ		Direct	5/16" x 214"	
	GZ		Pivet	5/16' x 3 %'	
7	BZ		Front motor support bracket Rear motor support bracket—R. H. Rear motor support bracket—L. H. Rear motor support bracket Body bracket—front.		
8	BZ		Rear motor support bracket-R. H.		
9	BZ	64154	Rear motor support bracket-L. H.		
	BM	63244	Rear motor support brace		
0	BZ.	60445	Body bracket-front		
11	BZ		Body bracket—large Body bracket—large Running board channel and idler bracket Running board channel and idler bracket Running board channel and bracket assen Idler lever support		
12	BZ		Running board channel and idler bracket	assembly—K. H	
	BZ		Running board channel and idler bracket	assembly—L. H	
	BZ		Kunning board channel and bracket assen	ioly—center	
	E2-176		TOTAL TOTAL STREET	**************************************	100
14	BZ		Running board bracket		
13	BZ	60447			
14		60447 62731	Running board bracket Running board channel Running board channel—front and rear Front spring rear bracket assembly		



			FRAME—Continued			
Illus No.	, 1	Part No.	Description	Specifications	Per Car	
18 19 20	BZ BZ BZ BZ BZ BZ BZ BZ BZ BZ	11175 60457 60458 60451 63742 60453 62118 62052 395 122	Bushing—spring bracket Reaf spring front bracket—R. H. Rear spring front bracket—L. H. Bracket—starting crank Muffler hanger—front Muffler hanger—rear Storage battery tray Propeller shaft safety bracket Bolt—safety bracket Nut—safety bracket		1	
			CROSS MEMBERS			
21 22 23 24 25 26	CZ CZ BZ BZ BZ BZ BZ	63593 62734 62783 60437 60441 60442 69439	Front and rear middle cross member. Brake cross member Rear cross member Plate—front and rear middle member. Gusset—R. H. middle and brake member. Gusset—L. H. middle and brake member. Gusset—rear member.		2 2	
			BUMPERS			
	BZ CZ	82487 82488 82489 82490 82491	FRONT BUMPER ASSEMBLY Bolt—front bumper to frame Reinforcement Inside bar—E. H. Inside bar—E. H. Outside bar Finish plate Bolt—finish plate Nut—finish plate bolt Bolt—outside and inside bar—end Nut—outside and inside bar—end	j∰xl)€' carriage.	2 2 2 2 2 2	
			GASOLINE TANK			
	EZ BZ BZ BZ BZ BZ BZ BZ BZ BZ BZ BZ BZ	64332 64496 30740 2346 66333 63701 12488 70434 31310 63734 5652 31353	GAS TANK ASSEMBLY Filler cap. Gasket—filler cap. Drain plug Filler neck. Gazoline gauge—tank unit assembly Screw—gauge to tank Screw—gasoline gauge Gasket—gauge tank unit Gasoline suction and vent tube assembly. Screw—unit to tank Gasket—suction and vent tube unit.		. 5	
			GASOLINE TANK STR	AP		
111	BZ BM GZ BZ		GASOLINE TANK STRAP ASSEMBLY Bolt	5/16'-18x54' 5/16'-18x55' 5/16'-18x5/16'	2	1
			RADIATOR			
	A.	64384	RADIATOR COMPLETE		. 1	l
			SHELL AND SHUTTERS	3		
	A BZ BM BZ BZ BZ BZ BZ BZ	83211 28945	SHELL AND SHUTTERS ASSEMBLY Radiator shell assembly—less shutters Sercew—shell to core Nut—shell to core screw Name plate SHUTTER BLADE ASSEMBLY (specify color) Shutter rail assembly Shutter operating rail assembly Shutter bell crank Shutter bell crank bracket Starting crank hole cover	14"-20x34" hex.	17 2 1	8 8 1 7 2 1 1 1

CORE Part No. Illus. Description Specifications CZ 64156 BZ 64157 BZ 64323 BZ 70435 BZ 60548 BM 18118 CORE, TANK AND SUPPORT ASSEMBLY Core anchorage and reinforcement strap Shim. Bolt and nut Shim. Drain cack Filler neck 36'-16x3'34' carriage 14'x2'x9'3' 14' pipe | Drain cock | 34 pipe | Filler neck | Filler cap | Gasket—filler cap | Gasket—filler cap | Tie rod —radiator to cowl | Nut—tie rod | % "24x21/64" | Upper hose | Lower hose | Clamp—hose | 23%" | | BZ BZ 64249 83212 BZ 62353 CZ BZ BZ BZ BZ 62211 62 63606 62841 SHUTTER CONTROL SHUTTER CONTROL BRACKET ASSEMBLY..... BZ BZ BZ BZ BC BZ BZ BZ HUTTER CONTROL BRACKET ASSEMBLY Knob—shutter control Ratchet Ratchet spring Screw—bracket to instrument board 4'-20x7/16' spec. hd. Nut—bracket to instrument board screw 4'-20x' sq. Operating rod Nut—operating rod Adjustable yoke end 4' Clevis pin 4'x/5' Bolt 4'-20x' Nut 4''-20x' Nut 4''-20x' Nut 4''-20x' Nut 4''-20x' 79281 76429 29111 79272 18464 12120 84542 12481 5774 BZ BZ 8682 18292 BÖ 12120 FAN FAN ASSEMBLY Hub Gasket—hub Blade—inner Blade—outer Bolt—blade to hub Spindle Fan spindle washer—fibre Spring—spindle Ball =retainer Shim—spindle Ball tetainer Shim—spindle Washer—fan spindle Washer—fan spindle Supporting arm Lock—supporting arm Lock—supporting arms Belt Fan pulley—on crankshaft BM 62670 BM 62671 BM 62672 BM 62666 BM 62667 BF 395 BF 395 BM 63302 BM 30849 BM 3066 BM 30177 BM 26538 BM 120 BY 18093 BM 30849 BM 60082 BM 60156 BM BM 62549 MOTOR MOTOR ASSEMBLY, CM 63500 CYLINDER GROUP CYLINDER AND PISTON ASSEMBLY CYLINDER ASSEMBLY Oil deflecting shield—camshaft Screw—camshaft shield. Oil deflecting shield—cylinder. Camshaft bearing dowel hole seal OIL FILLER COMPLETE Gasket—heat indicator plug Cover—qil filler. Screw—oil filler Oil level gauge WATER INLET ELBOW Gasket—water inlet elbow Gasket—carburetor to manifold Plug—heat indicator CM 63505 CM 63501 BM 61916 BM 9182 BM 61970 CZ 61978 BM 61600 BM 70382 BM 70382 BM 61595 BM 12498 BM 60081 61359 63532 4 5 RM BM 60049 BM 63550 63004 BM





CYLINDER GROUP-Continued

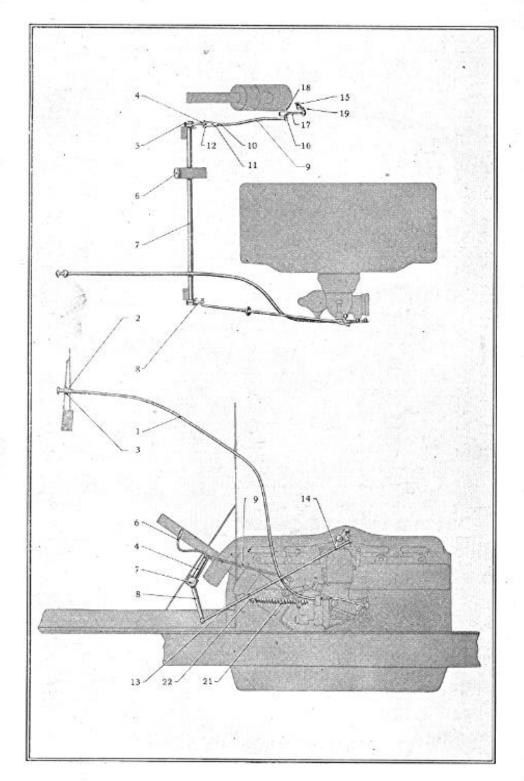
		No.	Description	Specifications	P
7		63541	WATER CIRCULATION INSPECTION PLATE GASKET—WATER CIRCULATION INSPECTION PL Bolt Washer COIL BRACKET		
8		63542	GASKET—WATER CIRCULATION INSPECTION PL	ATES	
9	BM	70177	Bolt	5/16'-18x 14" U. S. S.	
10		63543	COIL DEACKET	.317x % x1/32 sheet b	rass
	D.WI	63543			
		1211111	CYLINDER STUDS, NUTS AND PLI Stud—center and rear bearing Stud—exhaust manifold—long Stud—exhaust manifold—medium Stud—exhaust manifold—short Stud—exhaust manifold Stud—exhaust manifold Stud—cylinder head—short Stud—cylinder head—medium Stud—cylinder head—long Stud—cylinder head—long Stud—fan lever Gasket—fan lever Gasket—fan lever stud Stud—cylinder to transmission Stud—cylinder side plate Stud—water inlet elbow Stud—water inlet elbow Stud—water inlet elbow Stud—water falet elbow Nut—cylinder to transmission stud Nut—cylinder to transmission Nut—cylinder to transmission Nut—cylinder to transmission Nut—cylinder to transmission Nut—sylinder to transmission Nut—cylinder to transmission Nut—exhaust manifold stud Nut—exhaust manifold stud Nut—bearing stud Welch plug CYLINDER SIDE PLATE	UGS	120
• •		60041	Stud—center and rear bearing	36'-13 and 36'-20x3 4	
11		63553	Stud-exhaust manifold-long	79 -13 and 79 -201479	
12		63554	Stud-exhaust manifold-medium		
13		63555	Stud-exhaust manifold-short		
		61549	Stud—exhaust manifold	5/16'-18x41's'	
14		63544	Stud—cylinder head—snort	% -16x2 %	
14		61222	Stud—cylinder head—long		
15		60078	Stud-fan lever	1'-14 thread	
16		18243	Gasket-fan lever stud		
17	BM	4946	Stud—cylinder to transmission	16'-13x3'	
18		60147	Stud—cylinder side plate	34"-20x5 34"	44.1
19		13073 63556	Stud-water injet elbow	5/16 -18x1 /4	200
	BM	61665	Dowel-cylinder to transmission		****
20	BM	108	Nut-cylinder to transmission stud	16'-13x 16' hex	22.5
21	BM	110	Nut—cylinder head stud	% '-16x3% '	
22	BZ	122	Nut-exhaust manifold stud	5/16'-18x5/16'	
23	BM	18382	Nut—side plate stud	20x 4 hex.	
		13193	Welch plug	134	
7	BM	14112	Welch plug	i'	
			CYLINDER SIDE PLATE		
26	DAG	61368			
240			SIDE PLATE COMPLETE		
	BM	61627	SIDE PLATE COMPLETE Baffle		
	BM BM	61627 60134	Baffle Leather		
:	BM BM BM	61627 60134 60133	Baffle Leather Stiffener		
27	BM BM BM	61627 60134 60133 61615	Baffle Leather		
27	BM BM BM BM	61627 60134 60133 61615	Baffle Leather Stiffener Gasket Nut—side plate stud		
27	BM BM BM BM BM	61627 60134 60133 61615 272	Baffle Leather Stiffener Gasket Nut—side plate stud FRONT COVER	½′-20x½′ hex	
27	BM BM BM BM BM	61627 60134 60133 61615 272 62558 60028	Baffle Leather Stiffener Gasket Nut—side plate stud FRONT COVER FRONT COVER)4'-20x ½' hex	::::
27 29 30 31	BM BM BM BM BM BM	61627 60134 60133 61615 272 62558 60028 23625	Baffle Leather Stiffener Gasket Nut—side plate stud FRONT COVER FRONT COVER FRONT COVER FRONT COVER ASSEMBLY Felt washer	½'-20x½' hex.	
27 29 30 31	BM BM BM BM BM BM BM BM	61627 60134 60133 61615 272 62558 60028 23625 4971	Baffle Leather Stiffener Gasket Nut—side plate stud FRONT COVER FRONT COVER FRONT COVER FRONT COVER ASSEMBLY Felt washer	½'-20x½' hex.	
27 29 30 31 32	BM BM BM BM BM BM BM BM BM	61627 60134 60133 61615 272 62558 60028 23625 4971 219	Baffle Leather Stiffener Gasket Nut—side plate stud FRONT COVER FRONT COVER FRONT COVER FRONT COVER ASSEMBLY Felt washer	½'-20x½' hex.	
27 29 30 31 32	BM BM BM BM BM BM BM BM BM BM	61627 60134 60133 61615 272 62558 60028 23625 4971 219 395	Baffle Leather Stiffener Gasket Nut—side plate stud FRONT COVER FRONT COVER FRONT COVER FRONT COVER ASSEMBLY Felt washer	½'-20x½' hex.	
29 30 31 32 34 35	BM BM BM BM BM BM BM BM BM BM BM	61627 60134 60133 61615 272 62558 60028 23625 4971 219	Baffle Leather Stiffener Gasket Nut—side plate stud FRONT COVER FRONT COVER FRONT COVER FRONT COVER Falt washer Thrust plate—camshaft Rivet—thrust plate Bolt Bolt Nut	3/4'-20x3/4' hex	
27 29 30 31 32 34 35	BM BM BM BM BM BM BM BM BM BM BM	61627 60134 60133 61615 272 62558 60028 23625 4971 219 395 122	Baffle Leather Stiffener Gasket Nut—side plate stud FRONT COVER FRONT COVER ASSEMBLY Felt washer Thrust plate—camshaft Rivet—thrust plate Bolt Bolt Nut. Gasket—cover	3/4'-20x3/4' hex	
29 30 31 32 34 35 36	BM BM BM BM BM BM BM BM BM BM BM BM BM B	61627 60134 60133 61615 272 62558 60028 23625 4971 219 395 122 62552	Baffle Leather Stiffener Gasket Nut—side plate stud FRONT COVER FRONT COVER ASSEMBLY Felt washer Thrust plate—camshaft Rivet—thrust plate Bolt Bolt Nut Gasket—cover FRONT SUPPORT PLATE FRONT SUPPORT PLATE)4'-20x)4' hex	
227 227 330 331 332 334 335 336	BM BM BM BM BM BM BM BM BM BM BM BM BM B	61627 60134 60133 61615 272 62558 60028 23625 4971 219 395 122 62552	Baffle Leather Stiffener Gasket Nut—side plate stud FRONT COVER FRONT COVER ASSEMBLY Felt washer Thrust plate—camshaft Rivet—thrust plate Bolt Bolt Nut Gasket—cover FRONT SUPPORT PLATE FRONT SUPPORT PLATE)4'-20x)4' hex	
29 30 31 32 34 35 36	BM BM BM BM BM BM BM BM BM BM BM BM BM B	61627 60134 60133 61615 272 62558 60028 23625 4971 219 395 122 62552 63506 62076	Baffle Leather Stiffener Gasket Nut—side plate stud FRONT COVER FRONT COVER ASSEMBLY Felt washer Thrust plate—camshaft Rivet—thrust plate Bolt Bolt Nut Gasket—cover FRONT SUPPORT PLATE FRONT SUPPORT PLATE)4'-20x)4' hex	
29 30 31 32 34 35 36	BM BM BM BM BM BM BM BM BM BM BM BM BM B	61627 60134 60133 61615 272 62558 60028 23625 23625 23625 219 395 122 62552 63506 62076 62076 62076 63563	Baffle Leather Stiffener Gasket Nut—side plate stud FRONT COVER FRONT COVER ASSEMBLY Felt washer Thrust plate—camshaft Rivet—thrust plate Bolt Bolt Nut Gasket—cover FRONT SUPPORT PLATE FRONT SUPPORT PLATE)4'-20x)4' hex	
29 30 31 32 34 35 36	BM BM BM BM BM BM BM BM BM BM BM BM BM B	61627 60134 60133 61615 272 62558 60028 23625 4971 219 395 122 62552 63506 62076 62079 63563 1157	Baffle Leather Stiffener Gasket Nut—side plate stud FRONT COVER FRONT COVER ASSEMBLY Felt washer Thrust plate—camshaft Rivet—thrust plate Bolt Bolt Nut Gasket—cover FRONT SUPPORT PLATE FRONT SUPPORT PLATE)4'-20x)4' hex	
227 229 330 331 332 334 335 336	BM BM BM BM BM BM BM BM BM BM BM BM BM B	61627 60134 60133 61615 272 62558 60028 23625 23625 23625 219 395 122 62552 63506 62076 62076 62076 63563	Baffle Leather Stiffener Gasket Nut—side plate stud FRONT COVER FRONT COVER ASSEMBLY Felt washer Thrust plate—camshaft Rivet—thrust plate Bolt Bolt Nut Gasket—cover FRONT SUPPORT PLATE FRONT SUPPORT PLATE)4'-20x)4' hex	
29 30 31 32 34 35 36 37	BM BM BM BM BM BM BM BM BM BM BM BM BM B	61627 60133 61615 272 62558 60028 23625 4971 219 395 122 62552 63506 62076 62079 63563 1157 63557 63557	Baffle Leather Stiffener Gasket Nut—side plate stud FRONT COVER FRONT COVER ASSEMBLY Felt washer Thrust plate—camshaft Rivet—thrust plate Bolt Bolt Nut Gasket—cover FRONT SUPPORT PLATE FRONT SUPPORT PLATE)4'-20x)4' hex	
27 29 30 31 32 34 35 36 37	BM B	61627 60133 61615 272 62558 60028 23625 4971 219 395 122 62552 63506 62076 62076 62076 63563 1157 63558 84797	Baffle Leather Stiffener Gasket Nut—side plate stud FRONT COVER FRONT COVER ASSEMBLY Felt washer Thrust plate—camshaft Rivet—thrust plate Bolt Bolt Nut Gasket—cover FRONT SUPPORT PLATE FRONT SUPPORT PLATE)4'-20x)4' hex	
27 29 30 31 32 34 35 36 37	BM BM BM BM BM BM BM BM BM BM BM BM BM B	61627 60134 60133 61615 272 62558 60028 23625 4971 219 395 122 62552 63506 62076 62076 62076 62076 63563 1157 63558 84 17976	Baffle Leather Stiffener Gasket Nut—side plate stud FRONT COVER FRONT COVER ASSEMBLY Felt washer Thrust plate—camshaft Rivet—thrust plate Bolt Bolt Nut Gasket—cover FRONT SUPPORT PLATE FRONT SUPPORT PLATE)4'-20x)4' hex	
27 29 30 31 32 33 34 35 36 37	BM BM BM BM BM BM BM BM BM BM BM BM BM B	61627 60133 61615 272 62558 60028 23625 4971 219 395 122 62552 63506 62076 62079 63563 1157 63557 63557 63557 67676 67049 772	Baffle Leather Stiffener Gasket Nut—side plate stud FRONT COVER FRONT COVER ASSEMBLY Felt washer Thrust plate—camshaft Rivet—thrust plate Bolt Bolt Nut Gasket—cover FRONT SUPPORT PLATE FRONT SUPPORT PLATE FRONT SUPPORT PLATE Gasket—oil deflector Gasket—oil deflector Bracket pad Bolt—front plate to cylinder Bracket—front motor plate—R. H. Bracket—front motor plate—L. H. Rivet—bracket to plate Flared tube union Bolt—support bracket to frame Nut—bracket to frame bolt	5/16'-18x'\(\frac{3}{2}\)' hex. 5/16'-18x'\(\frac{3}{2}\)' 5/16'-18x5'\(\frac{5}{2}\)' 5/16'-18x5/16' Rubber: \(\frac{3}{2}\)' -20x15/16' \(\frac{3}{2}\)' -20x15/16' \(\frac{3}{2}\)' -20x15/16' \(\frac{3}{2}\)' -20x15/16'	
27 29 30 31 32 34 35 36 37 41	BM BM BM BM BM BM BM BM BM BM BM BM BM B	61627 60134 60133 61615 272 62558 60028 23625 4971 219 395 122 62552 63506 62076 62076 62076 62076 63563 1157 63558 84 17976	Baffle Leather Stiffener Gasket Nut—side plate stud FRONT COVER FRONT COVER ASSEMBLY Felt washer Thrust plate—camshaft Rivet—thrust plate Bolt Bolt Nut Gasket—cover FRONT SUPPORT PLATE FRONT SUPPORT PLATE	5/16'-18x'\(\frac{3}{2}\)' hex. 5/16'-18x'\(\frac{3}{2}\)' 5/16'-18x5'\(\frac{5}{2}\)' 5/16'-18x5/16' Rubber: \(\frac{3}{2}\)' -20x15/16' \(\frac{3}{2}\)' -20x15/16' \(\frac{3}{2}\)' -20x15/16' \(\frac{3}{2}\)' -20x15/16'	
27 29 30 31 32 34 35 36 37 41	BM BM BM BM BM BM BM BM BM BM BM BM BM B	61627 60133 61615 272 62558 60028 23625 4971 219 395 125 62552 63566 62076 62076 63563 1157 63558 84 1796 70449 72 62554	Baffle Leather Stiffener Gasket Nut—side plate atud FRONT COVER FRONT COVER FRONT COVER ASSEMBLY Felt washer Thrust plate—camshaft Rivet—thrust plate Bolt Bolt Bolt Nut Gasket—cover FRONT SUPPORT PLATE FRONT SUPPORT PLATE FRONT SUPPORT PLATE Gasket—oil deflector Bracket pad Bolt—front plate to cylinder Bracket—front motor plate—R. H. Bracket—front motor plate—L. H. Rivet—bracket to plate Flared tube union Bolt—support bracket to frame Nut—bracket to frame bolt Gasket—plate to cylinder. Oil guide—on front plate.	5/16'-18x'\(\frac{3}{2}\)' hex. 5/16'-18x'\(\frac{3}{2}\)' 5/16'-18x5'\(\frac{5}{2}\)' 5/16'-18x5/16' Rubber: \(\frac{3}{2}\)' -20x15/16' \(\frac{3}{2}\)' -20x15/16' \(\frac{3}{2}\)' -20x15/16' \(\frac{3}{2}\)' -20x15/16'	
29 30 31 32 34 35 36 37 41 42	BM B	61627 60133 61615 272 62558 60028 23625 4971 395 122 62552 63506 62076 62076 62076 63563 1157 63558 84 1797 63558 84 1797 63554 60143	Baffle Leather Stiffener Gasket Nut—side plate stud FRONT COVER FRONT COVER FRONT COVER ASSEMBLY Felt washer Thrust plate—camshaft Rivet—thrust plate Bolt Bolt Nut Gasket—cover FRONT SUPPORT PLATE FRONT SUPPORT PLATE FRONT SUPPORT PLATE Gasket—oil deflector Bracket pad Bolt—front plate to cylinder Bracket—front motor plate—R. H. Bracket—front motor plate—R. H. Rivet—bracket to plate Flared tube union Bolt—support bracket to frame Nut—bracket to frame Nut—bracket to frame bolt Gasket—plate to cylinder Oil guide—on front plate REAR SUPPORT PLATE	5/16'-18x34' 5/16'-18x34' 5/16'-18x3y' 5/16'-18x5/16' Rubber. 36'-16x34' 	
29 30 31 32 34 35 36 37 41 42	BM BM BM BM BM BBM BBM BBM BBM BBM BBM	61627 60134 50133 61615 272 62558 60028 23625 4971 219 395 122 62552 63506 62076 62076 62076 62076 63563 1157 63557 63558 84 17976 72 62554 60143	Baffle Leather Stiffener Gasket Nut—side plate atud FRONT COVER FRONT COVER FRONT COVER ASSEMBLY Felt washer Thrust plate—camshaft Rivet—thrust plate Bolt Bolt Nut Gasket—cover FRONT SUPPORT PLATE FRONT SUPPORT PLATE FRONT SUPPORT plate Gasket—oil deflector Bracket pad Bolt—front plate to cylinder Bracket—front motor plate—R. H. Bracket—front motor plate—L. H. Rivet—bracket to plate Flared tube union Bolt—support bracket to frame Nut—bracket to frame bolt Gasket—plate to cylinder. Oil guide—on front plate REAR SUPPORT PLATE	5/16'-18x34'. 5/16'-18x34'. 5/16'-18x34'. 5/16'-18x5/16'. Rubber. 36'-16x34'. **Pipe x 36'-20. 5/1-20x15/16'. **pipe x 36'-20. 5/1-20x15/16'.	
29 30 31 32 34 35 36 37 41 42 42	BM BM BM BM BBM BBM BBM BBM BBM BBM BBM	61627 60133 61615 272 62558 60028 23625 4971 219 395 122 62552 63506 62076 63076 63076 63563 1157 63558 84 1976 7049 72 62554 60143	Baffle Leather Stiffener Gasket Nut—side plate atud FRONT COVER FRONT COVER FRONT COVER ASSEMBLY Felt washer Thrust plate—camshaft Rivet—thrust plate Bolt Bolt Nut Gasket—cover FRONT SUPPORT PLATE FRONT SUPPORT PLATE FRONT SUPPORT plate Gasket—oil deflector Bracket pad Bolt—front plate to cylinder Bracket—front motor plate—R. H. Bracket—front motor plate—L. H. Rivet—bracket to plate Flared tube union Bolt—support bracket to frame Nut—bracket to frame bolt Gasket—plate to cylinder. Oil guide—on front plate REAR SUPPORT PLATE	5/16'-18x34'. 5/16'-18x34'. 5/16'-18x34'. 5/16'-18x5/16'. Rubber. 36'-16x34'. **Pipe x 36'-20. 5/1-20x15/16'. **pipe x 36'-20. 5/1-20x15/16'.	
29 30 31 32 34 33 36 37 41 42 43	BM B	61627 60133 61615 272 62558 60028 23625 4971 219 395 122 62552 63506 62076 62076 62076 63563 1157 63558 84 1796 70449 72 62544 60143	Baffle Leather Stiffener Gasket Nut—side plate atud FRONT COVER FRONT COVER FRONT COVER ASSEMBLY Felt washer Thrust plate—camshaft Rivet—thrust plate Bolt Bolt Nut Gasket—cover FRONT SUPPORT PLATE FRONT SUPPORT PLATE FRONT SUPPORT plate Gasket—oil deflector Bracket pad Bolt—front plate to cylinder Bracket—front motor plate—R. H. Bracket—front motor plate—L. H. Rivet—bracket to plate Flared tube union Bolt—support bracket to frame Nut—bracket to frame bolt Gasket—plate to cylinder. Oil guide—on front plate REAR SUPPORT PLATE	5/16'-18x34'. 5/16'-18x34'. 5/16'-18x34'. 5/16'-18x5/16'. Rubber. 36'-16x34'. **Pipe x 36'-20. 5/1-20x15/16'. **pipe x 36'-20. 5/1-20x15/16'.	
29 30 31 32 34 35 36 37 41 42 43	BM BM BM BM BBM BBM BBM BBM BBM BBM BBM	61627 60133 61615 272 62558 60028 23625 4971 219 395 122 62552 63506 62076 63076 63076 63563 1157 63558 84 1976 7049 72 62554 60143	Baffle Leather Stiffener Gasket Nut—side plate stud FRONT COVER FRONT COVER FRONT COVER ASSEMBLY Felt washer Thrust plate—camshaft Rivet—thrust plate Bolt Bolt Nut Gasket—cover FRONT SUPPORT PLATE FRONT SUPPORT PLATE FRONT SUPPORT PLATE Gasket—oil deflector Bracket pad Bolt—front plate to cylinder Bracket—front motor plate—R. H. Bracket—front motor plate—R. H. Rivet—bracket to plate Flared tube union Bolt—support bracket to frame Nut—bracket to frame Nut—bracket to frame bolt Gasket—plate to cylinder Oil guide—on front plate REAR SUPPORT PLATE	5/16'-18x34'. 5/16'-18x34'. 5/16'-18x34'. 5/16'-18x5/16'. Rubber. 36'-16x34'. **Pipe x 36'-20. 5/1-20x15/16'. **pipe x 36'-20. 5/1-20x15/16'.	

Illus	. I	Part	in outside Kaar		Per
No.		No.	Description	Specifications	Cal
45	BM	110 64450	Nut—starting motor stud. Upper oil plate assembly—crankshaft. Screw—upper oil plate	%g~-16x3%*,	
46		70484	Screw-upper oil plate	1.07-20-7 (16*	
47		63591	Gasket—upper oil plate		
48	BM	64451	Lower oil plate-crankshaft		
49		63592	Gasket—upper oil plate. Lower oil plate—crankshaft. Lower oil plate gasket—crankshaft.		
	вм	63244	Rear motor brace		
			CYLINDER HEAD		
50	CM	63504	CYLINDER HEAD ASSEMBLY		
51		63527	Gasket Welch plug Nut—cylinder head stud		
		9751	Welch plug		
	BM	110	Nut—cylinder head stud	98"-16x58"	. 2
			WATER OUTLET MANIFO	LD	
52		63531	WATER OUTLET MANIFOLD		
53		63549	Gasket—manifold to cylinder		
54 55	BZ	13073	Gasket—manifold to cylinder Stud—manifold to cylinder Nut—manifold stud	5/16'-18x1 ¼'	1
220			EXHAUST MANIFOLD		
56 57		63530	EXHAUST MANIFOLD	**********	
91	BZ	122	Clamp Nut—manifold studs Washer—manifold stud nut Ring	5/16'-18x5/16'	1
	BZ	6440	Washer—manifold stud nut	21/64°x36°x5/64°	i
58	BM		Ring		
59 60	BM	60047 63551	Gasket		
61		63552	Gasket—carburetor riser		
62	BM	60075	Packing manifold to exhaust pine		
63		60065	Packing nut—manifold to exhaust pipe Bolt—heater valve to manifold	******************	
	вм	70470	Bolt—heater valve to manifold	5/16"=18x1 (}"	
			OIL RESERVOIR		
64	CM	63689	OIL RESERVOIR ASSEMBLY (less tray and g	auge)	. 3
65		63691	Oil reservoir tray assembly (less serson)		
66		62544	Gasket—reservoir to crankcase Bolt		
68	BM	219 2346	Designature	5/16'-18x'4'	. 2
69	BM	63693	Drain plug Oil level gauge assembly—oil pan unit. Screw—gauge to pan Screw—gauge to pan	78	•
70	BO		Screw—gauge to pan		
71		70434	Screw—gauge	No. 8-32x ¼" brass	
• •		62376 61359	Cause-oil level	Bayanet tune	
72		63695	Baffle Gauge—oil level Filter screen assembly Baffle Screw—filter screen to tray	Bayonet type	•
74	BM	62376	Baffle		
		12126	Screw-filter screen to tray		
75		12799 30900	Nut—filter screen screw. Oil level gauge flange cover.		
		31263	Oil level gauge gasket		
			CRANKSHAFT AND CAMSHAFT I		
76	DM	62526	Cap—front bearing		
77		62527	Can-middle hearing		
78	BM	62528	Cap-rear bearing		
44	BM	13569	Packing—front and rear caps		
79 80		63109 63110	Cap—rear bearing Packing—front and rear caps Front bearing—upper Front bearing—lower	******	
81		63111	Center bearing—upper		•
82	BM	63112	Center bearing—upper		
83		63113	Rear bearing—upper Rear bearing—lower Front bearing shim Front bearing shim	***********************	
84		63114	Rear bearing—lower	A697 15.53	
		63228	Front bearing shim	003' thick	
:		63230	Front bearing shim		
	BM	63231	Conton booking object	000' +1-1-1	
		63232	Center bearing shim Center bearing shim Rear bearing shim Rear bearing shim	004' thick	
		63233	Center bearing shim	050° thick	
::		63235	Rear bearing shim	.004" thick	•
	BM	63236	Rear bearing shim	.050' thick	
85	BM	2335	Bearing retainer screw	14" 20x 14"	

llus		RANKSHAFT AND CAMSHAFT BEARIN		Pe
No.	No.	Description	Specifications	Ca
86 87	BM 60012 BM 60013	Bearing—camshaft—front Bearing—camshaft—center		9
88	BM 60011	Bearing-camshaft-rear		
2.0	BM 61074	Dowel—camshaft bearing		9
· ·	BM 61978			
		CRANKSHAFT		
89	CM 63503 BM 61670	CRANKSHAFT ASSEMBLY	7/16* 20-2 9/16* ener	1
91	BM 18404	Nut—weight stud	7/16'-20 castle	
92	BT 18370 BM 63546	Clutch pilot ball bearing	N. D. 1202	
93	BM 63548	Fan pulley Washer—starting crank jaw		
94	BM 63547	Starting crank jaw		
	BM 64450 BM 64452	Starting crank jaw. Crankshaft oil plate assembly. Crankshaft oil plate assembly.	
		CAMSHAFT		
95	CM 63529	CAMSHAFT		
96	BM 61613	Thrust button		
97	BM 60701 BM 61571	Thrust washerPlate		
99	BM 61570	Guide		
00	BM 61614	Spring		
		TIMING SPROCKETS AND CHAIN		
01	BM 63545 BM 11799	CRANKSHAFT SPROCKET Key—crankshaft sprocket	19 teeth	
02	BM 60019	Camshaft sprocket	38 teeth	
04	BM 4934	Camshaft sprocket Camshaft sprocket Screw—camshaft sprocket Generator drive sprocket Drive chain	% -16x % special	
05 06	BM 60120 BM 60139	Generator drive sprocket	Morse No. 28	
00	2111 00120			
07	BM 63797	VALVE AND TAPPET GROUP		,
08	BM 61360	VALVE STEM GUIDE		
09	BM 63773	Spring		6
10	BM 60111 BM 60104	Spring. Seat—valve spring. Retainer—spring seat. TAPPET AND GUIDE ASSEMBLY.	Horseshoe	
	BM 61640	TAPPET AND GUIDE ASSEMBLY		
12 13	BM 61695 BM 61697	Tappet		27
14	BM 61696	Roller		
15 16	BM 60106 BM 61512	Pin-roller.		
17	BM 60109	Pin—roller Adjusting screw Nut—adjusting screw		
18	BM 60099	Plate—adjusting screw		
19 20	BM 60681 BZ 908	Clamp—tappet guide Bolt—guide clamp		
		CONNECTING ROD		
21	BM 63107	CONNECTING ROD COMPLETE-R. H. (Cyline		
22	BM 63108	1-2-4) CONNECTING ROD COMPLETE—L. H. (Cylin	nders	
23	BM 62521	CONNECTING ROD COMPLETE—L. H. (Cylii 3-5-6) Bolt Nut Shim Shim	34"-24x1-5/16" special	
24	BM 50122	Nut	% -24 castle	
25	BM 62524 BM 62523	Shim Shim		
	BM 62522	Shim	thick	++
26	BM 60062	Bushing		-
		PISTON		
27	BM 63533	PISTON (See piston reference sheet for correct s		20
28	BM 61516	Piston pin—furnished in standard, also .001, .005, .010, .015 and .020 oversize	-Uue _t	
29	BM 63534	.005, .010, .015 and .020 oversize. Piston ring—furnished in standard, also .005,	.010,	
30	BM 63535	.020 and .030 oversize Piston ring (oil regulating)—furnished in stan-	dard,	
31	BM 60063	Piston ring (oil regulating)—furnished in stan- also .005, .010, .020 and .030 oversize Lock ring—piston pin	(45) HOLDER TO THE PROPERTY OF THE PARTY OF	
N 8	Trees and and	mentales a see all productions productions and a second contract of the second		


		FLYWHEEL		
Illus No.	. Part	Description	Specifications	Per
132	CM 62342	FLYWHEEL AND RING ASSEMBLY Flywheel bolt Nut—flywheel bolt Flywheel bolt nut lock	Бресписисиона	1
133	BM 60023	Flywheel bolt		4
134	BY 18164 BM 61446	Nut-flywheel bolt	36"-24x21/64" hex	. 4
		Flywheel bolt nut lock		4
135	BM 62465	Flywheel ring		. 1
		GENERATOR DRIVE GROUI		
136	BM 60925	GENERATOR DRIVE SHAFT	No. 203 annular	1
137	GM 18317 BZ 115	Annular ball bearing	No. 203 annular	
138	BM 23628	Coupling-stationary		1
140	BM 16327 BM 23629	Key—drive shaft Coupling—stationary Pin—stationary coupling Coupling—floating Thrust washer—generator sprocket Pin—thrust washer Sleeve Coupling Clamp—coupling	3/16'x1'%' straight	. 1
141	BM 57043	Thrust washer—generator sprocket		55 i
142	BT 10965 BM 60938	Pin-thrust washer	1/2'x5/16' straight	î
		Sleeve		1
143	BM 60130 BM 60127	Coupling Clamp—coupling Bolt—coupling clamp Nut—clamp bolt. Oil deflector ring GENERATOR STRAP ASSEMBLY Generator strap screw—slotted head Pin—generator strap. Generator bracket	1¼" I.D.x4" hose	1
144	BM 18244	Rolt—coupling clown	107.20-2107	4
146	BM 272	Nut-clamp bolt	1."-20v 14" hav	2
147	BM 61569	Oil deflector ring		
148	BM 63183	GENERATOR STRAP ASSEMBLY		1
	BM 8156	Generator strap screw—slotted head		1
	BM 60138 BM 63182	Pin—generator strap	3/16°x13%°,	
	BT 395	Generator bracket Bolt—generator bracket	5/16*-18x34*	4
		ECCENTRIC		
149	PM 64160	ECCENTRIC		1
150	BM 64160 BM 23701	Spring	3.4 long	. 2
151	BM 64161	ECCENTRIC Spring Gasket Adjusting plate (not used with eccentric 64163) Oil numn and distributor helt spacer	iong	3
152	BM 61431	Adjusting plate (not used with eccentric 64163)		î
***	BM 64162	Oil pump and distributor bolt spacer		3
		OIL PUMP AND DISTRIBUTOR SU		
153	BM 61269	SUPPORT ASSEMBLY-PUMP AND DISTRIBUT	TOR	. 1
154	GZ 18247	SUPPORT ASSEMBLY—PUMP AND DISTRIBUT Bolt—support Bolt—support Spacer	5/16'-18x3'4'	. 2
	GZ 18245	Bolt—support	5/16'-18x3%'	1
155	BM 61076 BZ 122	Spacer	***********************	1
156	BS 9956	Plus	1/20v13/16' appoint	. 1
157	BS 9957	Gasket—support plug	McKimm	· i
158	BM 120	Pipe plug		. i
159	BM 14112	Welch plug	1	1
160	GZ 1240	Bolt—support Spacer Nut—support bolt Plug Gasket—support plug Pipe plug Welch plug Pin—oil pump gear shaft	1/g"x1" straight pin	1
		OIL PUMP AND DISTRIBUTOR I		
161	BM 60145	DISTRIBUTOR DRIVE SHAFT	# III # III # III I I I I I I I I I I I	1
162 163	BR 611 BM 60144	Nut—drive shaft		1
164	BM 60118	Bushing—upper		!
165	BM 60966	Lock stud		a i
	BM 794	Nut-lock stud		. 1
166	BM 62467	OIL PUMP GEAR AND ECCENTRIC ASSEMBLY	Y	1
167	BM 60115	Bushing—oil pump gear		11 i
168	BM 60124	Shaft—oil pump gear		1
169	BM 61648	DISTRIBUTOR DRIVE SHAFT Nut—drive shaft Bushing—upper Bushing—lower Lock stud Nut—lock stud OIL PUMP GEAR AND ECCENTRIC ASSEMBL' (Includes bushing) Bushing—oil pump gear Shaft—oil pump gear Oil pump drive worm and distributor driven ge	ar	1
		OIL PUMP		
22.0	BM 63637	OIL PUMP AND PLUNGER ASSEMBLY		1
170	BM 63638			
171	BM 60148	Gasket-pump to support	***********	1
172	BT 395 BM 63640	Mole plump to support	5/16"-18x 38"	2
174	BM 63641	Main plunger spring		1
175	BM 63645	Gasket—pump to support Bolt—pump to support Main plunger Main plunger spring Distributor plunger and pin assembly	*********	1
176	BM 19959			
177	BM 63642	Valve-upper and lower	***********	2

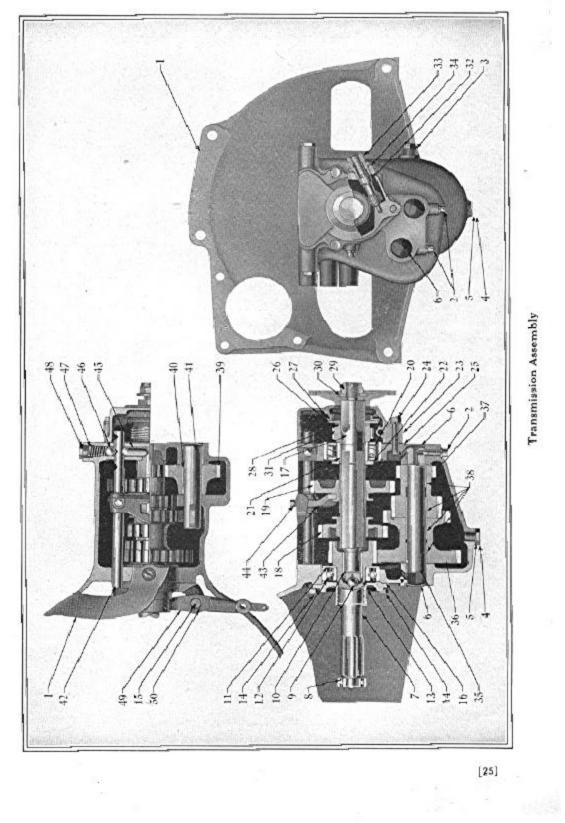
		OIL PUMP—Continued		25
Illus No.	. Part	Description	Specifications	Per
178	BM 63643	Spring—oil pump valve		
179	BM 63644	Seat—oil pump valve		î.
180	BM 70510	Seat—oil pump valve Gasket—oil pump valve seat		. 1
181	BM 63649	Cover—oil pump body		. 1
182	BM 63650	Gasket—oil pump body cover	1/2-98-107	1 2
185	BM 18195 BM 11829	Inlet union elbow—center	16'x 15'-20	î
	GO 12214	Cover—oil pump body. Cover—oil pump body. Gasket—oil pump body cover. Bolt. Inlet union elbow—center Union elbow—upper and lower.		. 1
		OIL PIPES AND FITTI		
186	BM 60559	PIPE ASSEMBLY—filter to crankcase		
100	BM 64270			
1.10	BM 64246	Union-crankcase to pump pipe		. 1
	BM 11829	PIPE ASSEMBLY—crankcase to pump. Union—crankcase to pump pipe. Elbow. PIPE ASSEMBLY—pump to front plate. PIPE ASSEMBLY—pump to union. PIPE ASSEMBLY—union to gauge. Clamp—filter to crankcase pipe. Union—filter to crankcase pipe. Nut—oil pipe. Nut—oil pipe. Nut—oil pipe.		. 1
187	BM 63354 BM 64501	PIPE ASSEMBLY—pump to front plate.		1
	BM 63352	PIPE ASSEMBLY—union to gauge		î
188	BM 5655	Clamp-filter to crankcase pipe		1
189	BM 13077	Union-filter to crankcase pipe	1/20°-20x 3x'-18	. 1
	BM 11828	Nut-oil pipe	5/16" flared tube	. 2
	BM 11842	Nut—oil pipe Nut—oil pipe Union—pump to union pipe Union—pump to union pipe Union—oil pump inlet Elbow—pump to union pipe Elbow—crankcase to pump to front plate Clip—pump to gauge pipe Oil pump to union tube covering	le' flared tube	. 2
	BO 12112 BM 17976 BM 12214	Union—pump to union pipe	16*=20	i
	BM 12214	Elbow—pump to union pipe	1/4" pipe x 7/16"-20	. 1
	BM 11829	Elbow-crankcase to pump to front plate	1/6" pipe x 1/2"-20	. 2
	GO 13733	Clip—pump to gauge pipe		1
10.00	BM 63358	On pump to union cube covering		
		MUFFLER AND EXHAUST	PIPE	
	A 63741	MUFFLER ASSEMBLY		. 1
	CM 63743	Exhaust pipe		. 1
	BM 16499 BM 219	Clamp—exhaust pipe	E 16"-18-8-7	4
111	BZ 12275	Bolt—exhaust pipe clamp	5/16'-18x1	. 2
	BZ 122	Nut-exhaust pipe clamp bolt	5/16'-18x5/16' hex	. 6
	CZ 61373	Tail pipe		. 1
	BZ 60729 BZ 12275	Clamp—tail pipe	5/16*-18-1*	2
	BZ 122	Exhaust pipe Clamp—exhaust pipe Bolt—exhaust pipe clamp Bolt—exhaust pipe clamp Nut—exhaust pipe clamp bolt Tail pipe Clamp—tail pipe Bolt—tail pipe clamp Nut—tail pipe clamp Nut—tail pipe clamp	5/16"-18x5/16" hex	. 2
		CARBURETOR		
				200
12323	BM 63550	The carburetor and riser assembly and all t by the Marvel Carburetor Co., Flint, Michigan Carburetor to manifold gasket	the parts will be serviced direct.	, 1
	VACUU	JM TANK CONNECTIONS AND Bolt—vacuum tank to dash. Nut—vacuum tank bolt. Union elbow. PIPE ASSEMBLY—gas tank to vacuum tank PIPE ASSEMBLY—vacuum tank to carbureto PIPE ASSEMBLY—vacuum tank suction. Clip. Clip. Clip—oil tube and gas line. Clip—gas line and choke wire. Screw—clip to frame. Nut—clip to frame screw. Union nut. Tube sleeve—vacuum tank to carburetor.	GASOLINE PIPES	
+10	BZ 18318	Bolt-vacuum tank to dash		- 4
+++	BM 272 GO 12214	Nut—vacuum tank bolt	14" pipe = 7/16"-20	: 1
***	BZ 62949	PIPE ASSEMBLY—gas tank to vacuum tank	y pripe x 1/10 -20	i
	BZ 63359	PIPE ASSEMBLY-vacuum tank to carbureto		. 1
+1.	BZ 63363	PIPE ASSEMBLY—vacuum tank suction		. 1
***	GO 13733 GO 14054	Clip	Single	. 5
***	BZ 63351	Clip-oil tube and was line		. 3
	BZ 63664	Clip-gas line and choke wire		. 1
	BO 12126	Screw-clip to frame	No. 10-32x %	. 3
	BZ 12799 BM 70591	Nut—clip to frame screw	No. 10-32x1/s'	. 3
***	BM 70591 BM 70593	Tube sleeve—vacuum tank to carburetor	Mared tube	. 2
	BM 11828	Tube sleeve—vacuum tank to carburetor Union nut—suction tube	5/16" flared tube	. 2
		MOTOR CONTROL		
1	BZ 81823	CHOKE WIRE AND TUBE ASSEMBLY		. 1
	BZ 82690	Choke button and wire assembly		
2	BO 70121 BZ 70122	Shakeproof lockwasher		: ;
	and Total	Choke tube clamp nut		



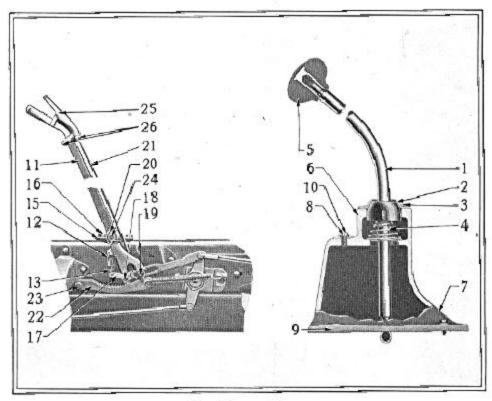
[22]

MOTOR CONTROL-Continued Per Part No. Illus. Specifications Description BZ 62808 BZ 7911 BZ 61517 BZ 7911 BZ 62807 6 7 BZ BZ BZ BO 60574 62802 10 11 12 13 14 12799 5771 5825 BZ BZ BZ BO 63369 18053 5771 5825 BZ BZ BZ BZ 15 16 17 18 19 628-06 5527 62803 BZ 62804 62805 BZ BZ BZ 63030 21 22 60711 CLUTCH ASSEMBLY Clutch cover Gasket—clutch cover Bolt—cover to flywheel Filler plug Pressure plate Bolt—toggle arm DRIVING PLATE ASSEMBLY Cork—driving plate Toggle bracket Gasket—toggle bracket Gasket—toggle bracket Copper Throwout bearing Retainer—throwout bearing Throwout cross Shifting sleave Pin—toggle arm Lock plate—toggle arm Spring—anain Pipe plug Washer—throwout bearing retainer Toggle arm screw lock plate Transmission Transmission Transmission Transmission Spring—main Pipe plug Washer—throwout bearing retainer Toggle arm screw lock plate Transmission Transm CLUTCH BR 62276 BR 62290 BZ 908 BR 70133 BR 62277 BM 219 BR 62463 1 2 3 4 5 6 7 8 9 10 11 12 13 14 15 16 17 BR 598 BR 62280 BR 62281 BM 18404 BR 62282 62282 18224 63599 BR BR BR BR 62285 BR 63598 BR 62288 18 19 20 BR BR 62289 62510 BZ 9773 BR 63601 BR 29523 TRANSMISSION TRANSMISSION ASSEMBLY. Case. Lock screw—bearings and countershaft Oil level pfug. Oil drain plug Gagket—oil drain plug. Bolt. Bolt. Welch plug. MAINSHAFT DRIVE GEAR ASSEMBLY. Pilot ball bearing—front. Steel ball—drive gear Bushing—main drive gear. Oil seal—drive gear bearing Bearing—main drive gear Bearing CAP—frent. Bolt. Clevis pin. Gaeket—bearing cap. Mainshaft. Second and high-speed gear Low and reverse gear Bearing—rear. Hyatt N. C. 306, Inner sleeve—rear bearing. TRANSMISSION CT 62307 CT 623110 BT 603160 BZ 2346 BM 12117 BM 12117 BM 108 BM 14112 BT 62343 BT 62343 BT 62368 BT 61656 BT 62296 BZ 12275 BY 3205 BY 60346 BT 60326 BT 60332 BT 60332 BT 18226 BT 60366 6 7 8 9 10 11 12 13 14 15 16 18





			TRANSMISSION—Continued		
Illu: No.		Part No.	Description	Specifications Ca	er
2.2		62165	Retainer-bearing		1
23		60337	Bearing cap-rear		1
24 25	GM	60347	Bolt=rear cap. Gasket=rear cap.	8141	1
26	BT	61483	Steel washer		î
27	BT	61484	Bronze washer		1
+ + +	BT	10965	Dowel pin		1
28	BT	60352	Shim		2
28	BT	60353	Shire. Nut—mainshaft	SAFE SOURCES	1
29 30	BM		Washer-mainshaft mut	. 54 -rodoling	i
31	BT	64425	Washer-mainshaft nut SPEEDOMETER DRIVE GEAR.	5-6/10 to 1	1
32	BT	64426	Speedometer pinion	5-6/19 to 1	1
33	BT	23871	Siceve	JE18484444444444444	1
34	BT	22753	Shim		1
35	BT	60327 61057	Countershaft. DRIVE AND INTERMEDIATE GEAR ASSEMBLY	32 and 24 teeth	î
37	BT	61060	LOW AND REVERSE GEAR ASSEMBLY	18 and 14 teeth	î
38	BT	62684	Bushing		4
39	BT	61059	Bushing REVERSE IDLER GEAR ASSEMBLY	20 teeth	1
40	BT	63180	Bushing		!
41	BT	60328	Shaft—reverse idler gear		1
42	BT	60358	Shifting shaft—low and reverse		i
43	BT	60354	Shifting fack		
44	BT	60355	Screw—shifting fork	.5/16'-24x1-3/16' special.	2
45	BT	60363	Shifting fork Screw—shifting fork Shaft lock Staft lock	817.11.	223333
46		60361	Steel Ball	.7/16'	2
47	BT	60362	Spring—shifter lock plunger		2
49	BR		Clutch yoke assembly		ĩ
50	BR		Bushing-clutch yoke		1
	BS	62696	CONTROL LEVERS CONTROL LEVER AND HOUSING ASSEMBLY		1
ì	BS	60950	GEAR SHIFT LEVER ASSEMBLY		1
2	BS	60399	Cover—lever Screw—cover		1
3	CO		Serew—cover Spring—lever	- 20x 12 rd. head	1
5.	BS	29170	Ball-late-		1
3-	BS	60406	Screw—lever pivot		1
6	BS	62689	GEAR SHIFT LEVER HOUSING		1
7	BZ	998	Bolt	.5/16'-18x34',	4
9	BS	60403	Cover—housing oil hole		1
10	GO	18219	Serew—fever pivot GEAR SHIFT LEVER HOUSING Bolt Cover—housing oil hole Gasket—housing to transmission case Screw—oil hole cover	1, -20x 1s' rd, head	2
	-			**************************************	
			HAND BRAKE		
11	BS	63596	Hand brake lever,		1
12	BS	62329	Extension spring		1
13	BS	62330 62331	Hook—extension spring		î
15	BS	62332	Bracket—lever		ĩ
16	BR	1308	Bolt-bracket		2
	BM		Nut-bracket bolt		2
17	BS.	62327	Latch-inside	$\forall \ x \ z \ z \ z \ x \ x \ x \ x \ x \ x$	1
17	BS	62328 8683	Clavic min	5/16'x1-1/32"	î
19	BM		Latch—outside Clevis pin Clevis pin	16"x59/64"	î
20	BZ	6440	Washer—pivot	# Mark 1 1 1 1 2 2 2 2 2 2 2 2 2 2 2 2 2 2 2	1
21	BS	62323	Rod—latch		1
22	BS	62872	Ratchet		2222
23	BS	67.05	Bolt—ratchet Nut—ratchet bolt		2
	BM	110 62325	Spacer—ratchet		2
4 = +	BS	62326	Spacer—ratchet to frame		2
21	BS	62333	Shaft—brake lever pivot Washer	A-141114924-1-02-1-1-1-2-1	1
	BS	411	Washer	41/64'x1'x3/32" special	1
	BS BS	753 62334	Taper pin	Pro- ZXI 28	1
25	BS	22861	Spring—pivot Grip—lever latch	13 11	i
26	BS	12123	Screw—grip		2
	BS	7435	Nut-grip screw		2

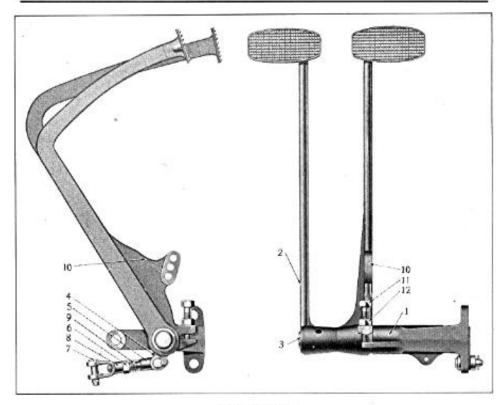


Hand Control Levers

BRAKE CONTROL RODS AND LEVERS

Illius No.	. 1	Part No.	Description	Specifications	Pa
1	BZ	62763	Rod-pedal to cross shaft.		
2	BZ	63858	Rod-cross shaft to front idler		44
3	BZ	6385-4	Rod-front idler to front control lever	**; ** constitute the exercise	
•	BZ	6777	Yoke-pedal to cross shaft rod and front idle front control lever rod.	CONTRACTOR AND CONTRACTOR CONTRACTOR	
	BR	611	Nut-pedal to cross shaft rad and front idler to i	ront	
	A.W		control lever rad.		5.5
	BZ	8,683	Clevis pin—pedal to cross shaft rod	Check a must	33
-5	BZ	70301	Clevis pin-front idler to front control lever roo	1	
6	ΒZ	8683	Clevis pin-cross shaft to front idler lever rod	5/16 x1-1/32	11.
7	BZ	62766	Rod-cross shaft to rear idler-La H		
8	BZ	62767	Rod-gross shaft to rear idler-R. H.		
9	BZ.	63857	Rod-rear idler to rear control lever		
	BZ	5777	Yake-rear idler to rear control lever rod		
	BR	631	Lock nut-reer idler to rear control lever rod		
11	BZ	31855	Spring-front and rear rod		10.00
	BZ.	31856	Spring washer-horse shoe		
12	BZ	29265	Front idler lever piyot		- 1
13	BZ	124	Front idler lever pivot nut		3.4
	B-Z	70119	Front idler lever pivot washer		11
14	BZ	62771	Front idler lever		
15	BZ	62758	Benka capas shaft	가 () 항상 사람들이 있는 것 같은 그리고 있다.	
	BZ.	2360	Key-Woodruff	Size "A"	
16	BZ	62759	Cross shaft center lever		
17	BZ	275	Cross shaft center lever	14"+16x1 14"	

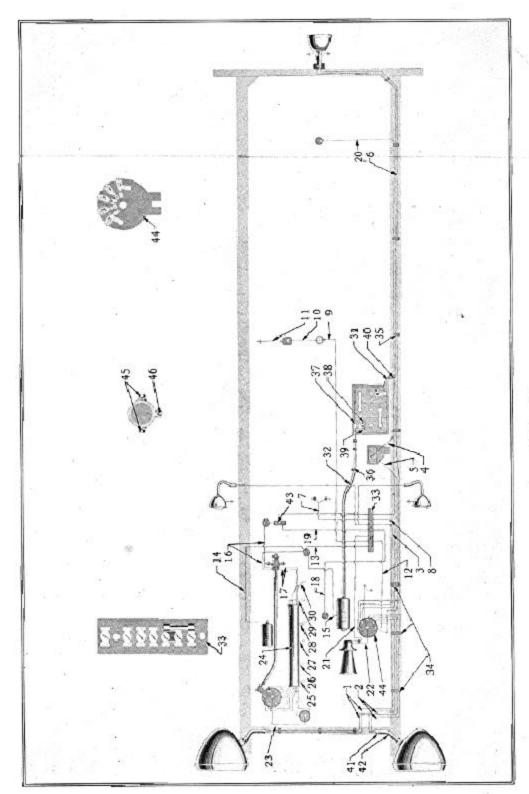
Brake Control Rods and Levers



Pedal Control


BRAKE CONTROL RODS AND LEVERS-Continued

llus No.	. 1	No.	Description	Specifications	Pe
18	BM	110	Description Nut	34"-16x 34"	
19	BZ	62760	Cross shaft end lever		
20	BZ	711	Cross shaft end lever Taper pin	No. 4-1%*	
21	BZ	62761	Cross shaft bracket Bolt		
22	BZ	908	Bolt	5/16"-18x %"	
23	BZ	122	Nut	5/16'-18x5/16'	8
24	BZ	62762	Cross shaft felt		
25	BZ	62765	Foot brake play link		
	BZ	8683	Clevis pin	5/16'x1-1/32'	
26	BZ	62768	Rear brake idler lever—outer		
	BZ	63859	Rear brake idler lever—inner		
27	BZ	13506	Rear brake idler lever spring		
28	BZ	62773	Link—hand brake lever to cross shaft		
	BZ	8683	Clevis pin	5/16'x1-1/32"	
30	BZ	62774	Hand brake lever return spring		
31	BZ	62775	Hand brake lever return spring clip		
32	BZ.	62778	Brake pedal and stop light switch spring		
33	BX	30868	Brake control spring clip		
34	BZ	29275	Brake release spring		
35	BY	32051	Brake release spring Clevis pin—rear idler lever—lower		
			PEDAL CONTROL		
	R7	63277	PEDAL CONTROL ASSEMBLY		
	BZ	61428	RRACKET ASSEMBLY		
	BR	1308	BRACKET ASSEMBLY	34"-16-114"	
	ĞŻ	7115	Bolt	147-16-1347	
2.200	BZ	60380	Bushing—pedal bracket		***
11	DZ	00380	Busning-pedal bracket,,		



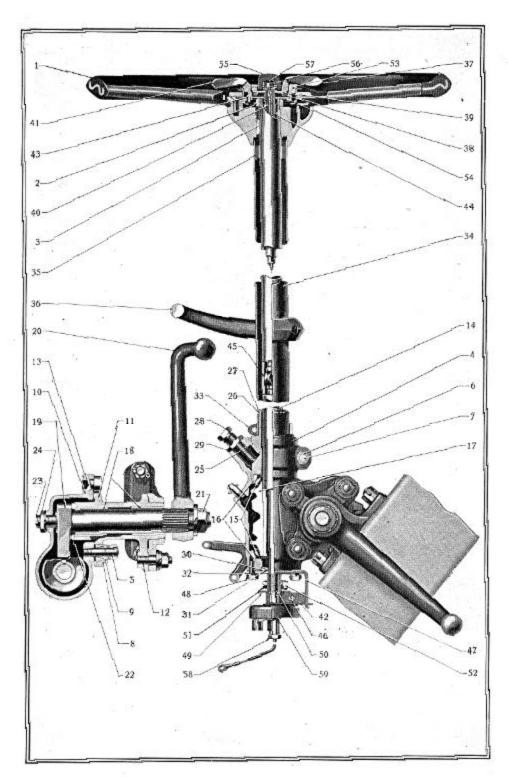
BO 12126

PEDAL CONTROL—Continued Specifications Description No. No. BZ 64191 BZ 60390 BR 62509 BZ 62299 2 34567 BZ BR 611 BZ SEX3 60389 8 8683 61475 64190 61708 BS BZ 10 BZ GM BZ 122 WIRING Headlamp wire assembly—headlamp to main switch—R. H. Headlamp wire assembly—headlamp to main switch—L. H. Stoplight wire assembly—stoplight to atoplight 1 BO 63005 2 BO 63006 BO 63019 switch Stoplight wire assembly—stoplight switch to main switch. Tail lamp wire assembly—tail lamp to main switch Distrument lamp wire assembly—tail representations of the second lamp. BQ 63015 Instrument lamp wire assembly—instrument lamp BO 81816 Instrument lamp wire assembly—junction post to BQ 635.22 BO 82981 BO 79359 lamp switch Dome Jamp wire assembly—dome lamp switch to B-Q 80037 Dome Jamp wire assembly—dome tamp switch as ground Feed wire assembly—main switch to junction block Feed wire assembly—ammeter to junction block Feed wire assembly—generator to ammeter. Feed wire assembly—starter post to ammeter. Ignition wire assembly—starter post to electrolock. Ignition wire assembly—electrolock to coil. BO 63820 BO 31424 BO 62508 13 14 15 16 BO 63804 BO 31406 BO 64210 Coll to electrolock and electrolock to gauge ... wire assembly. Gasoline and oil gauge wire assembly—oil pan unit Gasoline and oil gauge wire assembly—oil pan unit to junction block. Gasoline and oil gauge wire assembly—junction block to gauge switch. Gasoline and oil gauge wire assembly—gasoline tank unit to junction block. Horn wire assembly—horn to junction block Harn wire assembly—horn to horn builton. Coil wire assembly—coil to distributor—high tension. TB BO 63814 BO 21414 19 20 BO 63828 21 BO 63824 BO 63275 BM 63295 Coli wire assembly—coll to distributor—high tension. Spark plug cable tube and cables. Cable tube. Cable tube clip. Cable No. I. Cable No. Z. Cable No. 3. BM 63294 BM 60113 BM 60112 25 BM 63288 BM 63289 26 Cable No. 3 Cable No. 4 Cable No. 5 BM 63290 27 BM 63.291 29 BM 63292 Cable No. 6. Cable tube clip. Battery ground connection Battery cable and conduit assembly—battery to 30 BM 63293 BM 60112 31 BZ BZ 60649 32 62492 starter. Junction post Screw—junction post to cowl BZ. 30307 33 BO 12126 Nut—junction post to cowl screw. 2 Instrument lamp and socket complete—R. H. D. 1 Clip—large—headlamp wires to frame. 10 Clip—eable. 10 BZ 12799 BO 80582 34 GÖ 13733 GO 62013



Universal Joints and Propeller Shaft

		-	WIRING—Continued		
us b.	. 1	No.	Description	Specifications	
		12799	Nut-clip to frame screw		m
00		31452	Clip-wiring to dash		33
	EO	18459	Screw-wiring to dash clip		1.0
6	GO	60664	Clip—battery positive cable to transmission		4.4
7		62950	Clip-battery cable	21 - F 1 F 2 - 22 - 2 2 2 4 4 4 4 1 1 1 1 1 1 4 4 4 4 4 4	9.9
		81728 18165	Clip—starter cable to dash		3.5
:		18166	Terminal—stoplight wire—starter post to an wire. Terminal—starter post to ammeter wire. Terminal—starter post to ammeter wire and park plug cable—spark plug end Terminal—spark plug cable—distributor end		
	BO	18168	Terminal-starter post to ammeter wire		-
		18364	Terminal-spark plug cable-spark plug and		4.
		70228	Terminal-spark plug cable-distributor end		
		18146	Terminal-battery cable-starter end		10
38	BZ.	21432 12843	Terminal—battery cable—starter end Terminal—battery cable—battery end Screw—terminal to battery post—positive ar	d	1.0
19	BZ	12844	negative Nut—terminal to battery post—positive and negative.		
0	BM	219	Screw-negative terminal to frame		15
	BZ	128	Nut-negative terminal to frame screw		
11	BO		Nut-headlamp conduit to radiator		
12	BZ	62871	Headlamp conduit assembly		
		6-16-66	Rubber holder-spark plug cables		2 :
13-	BZ	81817	Oil gauge switch assembly		
14	BZ	30308	Lighting switch		àΔ
15 16	BZ BZ	70552 70553	Screw—electrolock coil wire. Screw—electrolock gas and oil gauge wire		- 2
		TI	NIVERSAL JOINTS AND PROPI		
	çz				
	DT	c22.42	EDON'T KNOWEDGAL TAINE ACCESSEDAN		11
	CZ,	63342 63341	PROPELLER SHAFT AND UNIVERSAL JOINT: ASSEMBLY FRONT UNIVERSAL JOINT ASSEMBLY PROPELLER SHAFT AND REAR END JOINT BLY	ASSEM-	
1	BZ	60668	Collision man flanger fkont		
2	BZ	60667	Companion flange—rear Bolt—companion flange Nut—companion flange bolt		
3	BZ.	70032	Bolt-companies flange	-28x29/30' special	
4	B-Z	70031	Nut-companion flange bolt	'g'=28x7/32" special	
5	BZ	54575	Lock-nut.		10
6	BZ.	64205	Fiange yoke		
7	BZ	50725 51264	Bushing		9,4
8	BZ	60719	Ring-bushing	Spicer No. 249-7-19	
10	BZ.	64204	Cross—bushing		
ii	BZ	64201	Casing—inside		- 4
12	BZ	64200	Casing—outside front		-
3	BZ	64202	Packing—outside casing		•
4	BZ	9773	Plug—lubrication		
	BZ,	64209	Casing gasket		
- 1	BZ	51269	Spring—outside casing front	Spicer No. 2 16-12-19	
15		64203	Spring—outside casing rear		
16	BZ	60724	Datainers		
7	BZ		Retainer-casing sprang front	Spicer No. 236-76-19	
7	BZ BZ	64207	Retainer—casing spring rear	Spřegr No. 234-76-19	
8 9	BZ BZ BZ	64207 60723	Retainer—casing spring rear. Lock ring—spring retainer front	Spicer No. 234-76-19 Spicer No. 234-77-19	
16 17 18 19 20	BZ BZ BZ BZ	64207 60723 64208	Retainer—casing spring rear. Lock ring—spring retainer front Lock ring—spring retainer fear.	Spicer No. 234-76-19 Spicer No. 234-77-19	
16 17 18 19 20	BZ BZ BZ BZ BZ	64207 60723 64208 51271	Retainer—casing spring rear. Lock ring—spring retainer front Lock ring—spring retainer fear. Dust cap—front end.	Spicer No. 214-76-19 Spicer No. 214-77-19 Spicer No. 2-14-19	
16 17 18 19 20 21	BZ BZ BZ BZ BZ BZ	64207 60723 64208 51271 51272	Retainer—casing spring rear, Lock ring—spring retainer front Lock ring—spring retainer fear Dust cap—front end Felt washer—front end	Spicer No. 214-76-19 Spicer No. 214-77-19 Spicer No. 2-74-19 Spicer No. 2-16-13 Spicer No. 2-16-13	
16 17 18 19 20 21 22 23	BZ BZ BZ BZ BZ BZ BZ	64207 60723 64208 51271 51272 51275	Retainer—casing spring rear, Lock ring—spring retainer front Lock ring—spring retainer fear Dust cap—front end Felt washer—front end Retainer disc—felt washer, Sleave voke	Spicer No. 214-76-19 Spicer No. 214-77-19 Spicer No. 2-14-19 Spicer No. 2-16-13 Spicer Ng. 2-15-13	
16 17 18 19 20 21 22 23 24	BZ BZ BZ BZ BZ BZ BZ	64207 60723 64208 51271 51272 51275 63345	Flig—lubrication Casing gasket Spring—outside casing front Spring—outside casing front Spring—outside casing rear Retainer—casing spring front Retainer—casing spring rear Lock fing—spring retainer front Lock ring—spring retainer fear Dust cap—front end Felt washer—front end Retainer disc—felt washer Sleeve yoke Safety branket	Spicer No. 214-76-19 Spicer No. 214-77-19 Spicer No. 2-14-19 Spicer No. 2-16-13 Spicer No. 2-15-13	
16 17 18 19 20 21 22 23 24	BZ BZ BZ BZ BZ BZ BZ	64207 60723 64208 51271 51272 51275	Retainer—casing spring rear, Lock ring—spring retainer front Lock ring—spring retainer front Dust cap—front end Felt washer—front end Retainer disc—felt washer, Sleeve yoke Safety bracket Bolt—safety bracket	Spicer No. 214-76-19 Spicer No. 214-77-19 Spicer No. 2-14-19 Spicer No. 2-16-13 Spicer No. 2-15-13	
6 7 8 9 0 1 1 2 2 3	BZ BZ BZ BZ BZ BZ BZ BZ	64207 60723 64208 51271 51272 51275 63345 62052	Retainer—casing spring rear, Lock ring—spring retainer front Lock ring—spring retainer front Lock ring—spring retainer fear Dust cap—front end Felt washer—front end Retainer disc—felt washer, Sleeve yoke. Safety bracket Bolt—safety bracket Nut—safety bracket bolt.	Spicer No. 214-76-19 Spicer No. 214-77-19 Spicer No. 2-14-19 Spicer No. 2-16-13 Spicer Ng. 2-15-13 5/16'-18x % 5/16'-18x5/16'	
16 17 18 19 20 21 22 23 24	BZ BZ BZ BZ BZ BZ BZ BT	64207 60723 64208 51271 51272 51275 63345 62052 395 122	Safety bracket Bolt—safety bracket Nut—safety bracket bolt STEERING GEAR	5/16*-18x5\% 5/16*-18x5/16*	**
16 17 18 19 20 21 22 23 24	BZ BZ BZ BZ BZ BZ BZ BZ BZ CZ	64207 60723 64208 51271 51272 51275 63345 62052 395 122	Safety bracket Bolt—safety bracket Nut—safety bracket bolt STEERING GEAR	5/16*-18x5\% 5/16*-18x5/16*	**
16 17 18 19 20 22 22 22 22 23 24	BZ BZ BZ BZ BZ BZ BZ BZ BZ CZ	64207 60723 64208 51277 51272 51275 63345 62052 395 122	Safety bracket Bolt—safety bracket Nut—safety bracket bolt STEERING GEAR STEERING GEAR STEERING WHEEL ASSEMBLY	5/16*-18x96* 5/16*-18x5/16*	**
16 17 18 19 20 21 22 22 22 23 24	BZ BZ BZ BZ BZ BZ BZ BZ BZ CZ RZ	64207 60723 64208 51277 51272 51275 63345 62052 395 122 63625 63634 70540	Safety bracket Bolt—safety bracket Nut—safety bracket bolt STEERING GEAR STEERING GEAR STEERING WHEEL ASSEMBLY	5/16*-18x96* 5/16*-18x5/16*	**
16 17 18 19 20 21 22 22 23 24	BZ BZ BZ BZ BZ BZ BZ CZ CZ BZ BZ CZ BZ	64207 60723 64208 51271 51272 51275 62352 395 122 63625 63625 63634 70540	Safety bracket Bolt—safety bracket Nut—safety bracket bolt STEERING GEAR STEERING GEAR STEERING WHEEL ASSEMBLY	5/16*-18x96* 5/16*-18x5/16*	**
16 17 18 19 20 21 22 22 23 24	BZ BZ BZ BZ BZ BZ BZ CZ BZ CZ BZ CZ BZ CZ BZ CZ CZ CZ CZ CZ CZ CZ CZ CZ CZ CZ CZ CZ	64207 60723 64208 51271 51272 51272 51272 63345 62052 395 122 63625 63634 70540 70540	Safety bracket Bolt—safety bracket Nut—safety bracket bolt STEERING GEAR STEERING GEAR STEERING WHEEL ASSEMBLY Nut—steering wheel Key—steering wheel CASE AND GEARS COMPLETE	5/16*-18x5; 5/16*-18x5/16* 	
3 -45	BZ BZ BZ BZ BZ BZ BZ CZ CZ BZ BZ CZ BZ	64207 60723 64208 51271 51272 51275 62352 395 122 63625 63625 63634 70540	Safety bracket Bolt—safety bracket Nut—safety bracket bolt STEERING GEAR STEERING GEAR STEERING WHEEL ASSEMBLY Nut—steering wheel Key—steering wheel CASE AND GEARS COMPLETE	5/16*-18x5; 5/16*-18x5/16* 	
16 17 18 19 20 21 22 22 23 24	BZZBZZBZZBZZBZZBZZBZZBZZZBZZZBZZZBZZZB	64207 60723 64208 51271 51272 63345 62052 395 122 63625 63634 70640 70641 63375 63382	Safety bracket Bolt—safety bracket Nut—safety bracket bolt STEERING GEAR STEERING GEAR STEERING WHEEL ASSEMBLY Nut—steering wheel Key—steering wheel CASE AND GEARS COMPLETE	5/16*-18x5; 5/16*-18x5/16* 	



Steering Gear Assembly

STEERING GEAR-Continued

llus		Part No.	Description	Specifications	1
8	BZ	63042	Core econotrie adjusting cleans		
9	BZ	63043	Case eccentric adjusting sleeve lock ring Gasket—case cover Case cover and frame bracket assembly.		
10	BZ	63385	Cash eccentric adjusting sieeve lock ring		
11	BZ	63165	Case cover and frame bracket assembly	,	
12	BZ	63051	Stud—case cover Stud—case cover Nut—case cover stud Rivet—eccentric		
	BZ	63060	Stud—case cover		
9	BZ	62	Nut-care cover stud		
3	BZ	63044	Plust-scentale	134171171171171	100
4	CZ	63398	Rivet—eccentric Column Roller bearing cage and rollers assembly—colum Roller bearing cage cup—column Worm and bearing assembly Key—worm Bushing—worm shaft Worm wheel States	10.000	1
5	BZ	63896	Poller bassing case and college assembly mediu		0100
6	BZ	63402	Roller bearing cage and rollers assembly—cold		
7	BZ	63899	Warm and bearing assembly		
	BZ	70541	Kan-warm	10-11-11-11-11-11-11-11-11-11-11-11-11-1	
8	BZ	63048	Bushing-worm shoft		
9	BZ.	63386	Worm wheel		
0	BZ	63390	Steering arm		
ĭ	BZ	70386	Nut-steering arm to worm wheel	1, '-16,7 /16'	
2	BZ	63049	Therest washer—worm wheel	Filme	200
3	BZ	29784	Adiable wasner—worm wheel	Elone	
4	BZ	70278	Notating screw—worm wheel		2.77
5	BZ	64431	Adjusting screw—worm wheel		
	BZ		Adjusting nut assembly—worm		11
6		63379 30934	Worm wheel Steering arm to worm wheel Thrust washer—worm wheel Adjusting screw—worm wheel Nut—adjusting screw—worm wheel Adjusting nut assembly—worm Dust washer—worm adjusting nut Retainer—worm adjusting nut dust washer		
8	BZ	63380	Severe worm adjusting nut dust washer		+ = =
9	BZ	12334	Screw—worm adjusting. Nut—worm adjusting screw. Oil retainer—lower. Washer—oil retainer—lower. Housing cover gasket Pipe plug—steering gear filler Clamp—jacket tube to worm adjusting nut Bolt—jacket tube clamp Nut—jacket tube clamp bolt JACKET TUBE ASSEMBLY (with bushings) Lacket tube hashing.		
0	BZ	63393	Oil estate and laws	+	1 - 1
ĭ	BZ	63394	Washer oil actainer laws		4.1
2	BZ	30935	Washer—oil retainer—lower		
	BY	231	Pinning cover gasket		
3	BZ	30933	ripe plug-steering gear filler	+10 (***************	
		70545	Palta industrial advantage of the second adjusting nut	C 16' 94-9'	00 = 1
	BZ		Not—jacket tube clamp	5 16 -24X2	
4	BZ	70543 63378	INCLET TUDE ASSEMBLY with buildings	5; 16 -24x17; 64	
	CZ	63478	JACKET TUBE ASSEMBLY (with bushings)		
5	BZ		Jacket tube bushing Jacket tube bracket Screw—jacket tube bracket Light control lever Lock wire—light control lever Light tube and plate Silencer—light tube Throttle control lever Friction band—throttle lever Friction band reinforcement Throttle tube and plate		44.45
6	BZ	80592	Jacket tube bracket		
	GZ	18338	Screw—jacket tube bracket	1 1 1 1 - 1 - 1 1 - 1 - 1 - 1 - 1 - 1 -	
7	BZ	30507	Light control lever	0 1 - 1 1 - 1 - 1 - 1 - 1 - 1 - 1 - 1 -	
8	BZ	30508	Lock wire-light control lever		44.45
9	BZ	63397	Light tube and plate	+	4×+1
0	BZ	63065 63062	Silencer—light tube		
	BZ	63869	I hrottle control lever		
2	BZ	63870	Priction band—throttle lever		
3	BZ	63396	Priction band reinforcement		
4	BZ	63395	Extraction community broadcast and a first		
5		63068	Silencer-throttle tube-upper		
	BZ		Silencer—throttle tube—lower	N1- 6 99-1 5	
6	BZ	70390	Screw-triction band	No. 6-32X '9	
-	BZ		Nut-friction band screw		iut.
7	BZ	63391	Control bracket—lower	1 2 90 1 2 11 5	17.13
8	BZ	70549	Silencer—throttle tube—upper Silencer—throttle tube—lower Screw—friction band Nut—friction band screw Control bracket—lower Screw—control bracket Throttle lever assembly—lower Washer—throttle lever stop Spacer—throttle lever	1 -20x 2 U. S.	
9	BZ	63020	I nrottle lever assembly—lower		(×), 0
	BZ	63024	wasner—throttle lever stop		1 4
0	BZ	40000	Spacer—throttle lever		1 4 5 6
1	BZ	63030 70388	i nrottle lever—lower	107 90-57	
2	BZ		N	1.5.20-7.225	+ - + +
4	BZ	63031	Theothle lower stop	t -40x1/35	
i	BZ	62849	Dingetheettle and light loss south		
4	BZ	62860	Lock—throttle and light lover size		
5	BZ	30509	Throttle lever—lower. Screw. Nut Throttle lever stop Ring—throttle and light lever—outer Lock—throttle and light lever ring		
		30509	Saulan ham button		
6	BZ	62088	Washington button		
7	BZ	63275	Wasner—horn button contact		
	BZ	30824	Horn button Spring—horn button contact Horn wire assembly Nut—light tube to switch Switch—lighting—lower		- 10 1
8	BZ	30308	Society lighting laws		1111
	DL	30305	Switch—lighting—lower		0.0000
			DRAG LINK		
	CZ CZ BZ	62744	DRAG LINK ASSEMBLY		
	CZ.	62746 60532	Drag link		
	BZ.	60532	Ball seat		
	BZ BZ	60533	Plug		
	D.L.	60534	Spring	\$1.47 K+1 \$ (47 K+1 0+42 K+10 K)	
:	BZ	9844	Boot-front		

lus.	I	art.	TIRE CARRIER		P
œ,		No.	Description	Specifications	C
	BZ	64383	Fender tire support		
		81732	Lock—spare tire		
	BO	31210	Key-spare tire lock		
	BZ	81679	Bracket-spare tire to dash		
	BZ	908	Bolt-spare tire to dash bracket		
. 1	BZ.	122	Nut-space tire to dash bracket bolt		
	BZ	81677	Bolt-spare tire clamp		4.
. 1	ΒZ	83292	Clamp-spare tire		
. 4	BZ	83169	Stirrup and T-nut assembly		
- 1	BZ	83164	Bracc-spare tire to dash	executives contribute a consensation	
			FENDERS		
	A	83160	Front fender-R. H. (with well)		
	A	81091	Front fender-L. H.	All models	
	A	83030	Rear fender-R. H.	Dover Cab	
	A	83/031	Rear fender-L. H.		
	A	81244	Rear fender-R. H.	Panel Delivery	
	A	81245	Rear fender—L. H.		
	Ã	84425	Rear fender—R. H.		
	^	04423	Rear tender—R. In.	Canopy	
. 9	A	84426	Rear fender-L. H	Canopy, Scree	en
. 3	Α	84565	Rear fender assembly-R. H.	Hercules Bodies	
	A	84566	Rear funder assembly-L. H.	Hercules Bodies	
	BZ	84427	Rear fender-body bracket		30
55 63		12275	Bolt		
7,			Nut	5 16' 10 File"	
	BZ	122	Plut	- 1 2 / 10 - 10x6 / 10	
T		12120	Nut,	-20x 4 ad	1.1
£ 3	BZ	70139	Screw Screw	4 -20x 34	
2 1	BO	18447	Screw	No. 10-32x 1	
. 1	BZ	12799	Net	No. 10-32x1/2	
	BO	70452	Washer	' countersunk brass.	
	GZ	10214	Bolt		
			RUNNING BOARDS		
	CZ	83278	RUNNING BOARD COMPLETE-R. H		
		83279	RUNNING BOARD COMPLETE-L. H.		
	CZ	78638	Moulding		
20 A		18107	Rivet	9 /64 felt f andit	
	BZ		Covering	Dubbon	
9	CZ	83277	Covering	Rudimer	111
			RUNNING BOARD SPLASH		
	A	B1073	Running board splash guard-R. H		Ç
	A	81074	Running board splash guard-L. H	· Nickely repair paragraph are re-	3.3
	-	18447	Screw	No. 10-32x '-	. +
2	BZ	12799	Nut		1.11
	BZ	83080	Steering gear hole cover		
75		MOT	OR, RADIATOR AND REAR S	PLASH GUARDS	
75		TATE OF			
	A	62569	Motor splash guard-front		
	A		Motor splash guard—front Motor splash guard assembly—R. H.	11 1	
	A	62569 64326	Motor splash guard assembly-R. H		
	A BO	62569 64326 64327	Motor splash guard assembly—R. H		
	A BO BO	62569 64326 64327 12126	Motor splash guard assembly—R. H	No. 10-32x3x	
	A BO BO BZ	62569 64326 64327 12126 12799	Motor splash guard assembly—R. H	No. 10-32x ³ x ³ No. 16-32x ¹ s ²	
	A BO BO BZ BM	62569 64326 64327 12126 12799 12498	Motor splash guard assembly—R. H	No. 10-32x 4." No. 10-32x 4." V4"-20x7/16"	
	A BO BO BZ BM BZ	62569 64326 64327 12126 12799 12498 18069	Motor splash guard assembly—R. H	No. 10-32x ³ y' No. 10-32x ³ y' No. 10-32x ³ y' No. 10-32x ³ y'	
	A BO BO BZ BM BZ BZ	62569 64326 64327 12126 12799 12498 18069 61513	Motor splash guard assembly—R. H. Motor splash guard assembly—L. H. Bolt Nut Screw Screw Flywheel splash guard	No. 10-32x ³ , No. 10	
	A BO BO BZ BM BZ	62569 64326 64327 12126 12799 12498 18069	Motor splash guard assembly—R. H	No. 10-32x3-" No. 10-32x3-" "4"-20x7/16" No. 10-32x3-" 5/16"-18x3-;"	
	A BO BO BZ BM BZ BZ	62569 64326 64327 12126 12799 12498 18069 61513	Motor splash guard assembly—R. H	No. 10-32x3-" No. 10-32x3-" "4"-20x7/16" No. 10-32x3-" 5/16"-18x3-;"	
	A BO BO BZ BM BZ BZ BT	62569 64326 64327 12126 12799 12498 18069 61513 395	Motor splash guard assembly—R. H. Motor splash guard assembly—L. H. Bolt Nut Screw Screw Flywheel splash guard	No. 10-32x3-" No. 10-32x3-" "4"-20x7/16" No. 10-32x3-" 5/16"-18x3-" 5/16"-18x5/16"	
	A BO BO BZ BM BZ BZ BT BZ	62569 64326 64327 12126 12799 12498 18069 61513 395 122	Motor splash guard assembly—R. H. Motor splash guard assembly—L. H. Bolt Nut Screw Screw Screw Flywheel splash guard Bolt Nut Radiator splash guard assembly Rear dust shield assembly over gas, tank	No. 10-32x ³ , " 5/16"-18x ⁴ , " 5/16"-18x ⁵ , 16" (en4th-	
	A BO BO BZ BM BZ BZ BZ BT BZ	62569 64326 64327 12126 12799 12498 18069 61513 395 122 83202	Motor splash guard assembly—R. H. Motor splash guard assembly—L. H. Bolt Nut Screw Screw Screw Flywheel splash guard Bolt Nut Radiator splash guard assembly Rear dust shield assembly over gas, tank	No. 10-32x ³ , " 5/16"-18x ⁴ , " 5/16"-18x ⁵ , 16" (en4th-	
	A BO BO BZ BM BZ BZ BT BZ	62569 64326 64327 12126 12799 12498 18069 61513 395 122 83202	Motor splash guard assembly—R. H. Motor splash guard assembly—L. H. Bolt Nut. Screw Screw Flywheel splash guard Bolt Nut Radiator splash guard assembly.	No. 10-32x3," No. 10-32x3," No. 10-32x3," 14"-20x7/16" No. 10-32x3," 5/16"-18x5/16" (enam-	
	A BO BO BZ BM BZ BZ BT BZ A A	62569 64326 64327 12126 12799 12498 18069 61513 395 122 83202 79401	Motor splash guard assembly—R. H. Motor splash guard assembly—L. H. Bolt Nut Screw Screw Flywheel splash guard Bolt Nut Radiator splash guard assembly Rear dust ghield assembly (over gas. tank, aled)	No. 10-32x3-" No. 10-32x3-" No. 10-32x3-" 14"-20x7/16" No. 10-32x3-" 5/16"-18x5-" 5/16"-18x5/16"	

BONNET ASSEMBLY

Illu No.		Part No.	Description	Specifications	Per
	A	83114	BONNET COMPLETE (specify color)		. 1
	BZ	83130	BONNET LOCK ASSEMBLY Screw Nut Handle		. 4
	GO	18342	Serew	No. 10-32x 4"	. 8
		12799	Nut	No. 10-32x	. 8
		13362 83132	Catch	Enameled	4
	ь	00192	Cattle		
			HEADLAMP		
	во	64313	HEADLAMP COMPLETE		
	BO		Nut-beadlamp to bracket		. 2
	BO		Nut—headlamp to bracket HEADLAMP DOOR ASSEMBLY		
440	BO		Headlamp lens		. 2
	BO	30450 64421	Headlamp lens. Spring—lens. Reflector assembly.	**********	2 2
***	BO	30061	Cushion—headlamp lens		2
	BO	31295	Screw-headlamp door		
1.64	BO	30060	Screw—headlamp door Retainer—door screw		- 2
	BO	30537 70380	Washer—focus screw backing. Screw—focusing.		. 2
111	BO		Screw—focusing		2
110	BO		Spring—focus screw Connector wires and socket assembly		- 2
111	BO		Connector wires and socket assembly		. 2
+++	BO	62885 30358	Arm—headlamp cam		
***	BO	30369	Cam spring		
	BO	30373	Cam pin		
	BO	62869	Cam pin. Lockwasher—ancher bolt		. 2
***	BO	70009	Plain washer—anchor bolt		. 2
	BO	64316	Headlamp conduit and plug assembly		2
	BO	30350	Headlamp terminal socket		2
	BO	30351	Anchor bolt nut. Headlamp conduit and plug assembly. Headlamp terminal socket. Headlamp terminal socket sleeve.		. 2
	BO BO	64318 70313 30379 64319 70365	STOP AND TAIL LIGHT ASSEM TAIL AND STOP LAMP ASSEMBLY Nut—lamp to bracket Lens. Door assembly (includes lens) Screw	N. 9 22.37	. 1
	-	20220		machine screw	. 2
	BO	30378 70313	Gasket—lens Square nut	14°-20-3 (16°-7 (16°	. 1
- 111		30381	Gasket—license lens	. 24 -2003/10 1//10	ï
	BO		Lens—license		. 1
11.0	BO		Terminal—complete Stoplight switch assembly		. 1
	BO	28068 12126	Stoplight switch assembly Screw—switch to frame		2
	95.00	12799	Nut-switch to frame screw		. 2
			LAMP BRACKETS AND TIE E	BAR	
	CZ	83268	Headlamp tie bar. Acorn nut—tie bar. Acorn head bolt. Headlamp bracket—R. H. Headlamp bracket—L. H. Bolt. Nut Tail lamp arm and license tag bracket		. 1
	***	70497	Acorn nut-tie bar	4"-20x7/16"	. 1
	-	70498 81554	Acorn head bolt	. 34 -20x13/16	. 1
:::	-		Headlamp bracket—L. H.	***************************************	: 4
	BZ	70485	Bolt	3/4"-16x13/4"	. 4
100	BM		Nut	.3%"-16x3%"	. 4
111	BZ	83249	I all lamp arm and license tag bracket	*******************	. 1
			STARTER BUTTON AND WIL		
·	ВО	81821	STARTER BUTTON AND WIRE ASSEMBLY		. 1
	BO	70121	Lockwasher—shakeproof Nut	- 167-2-2-2-2	. 1
	BO	70122 62269	Nut.	. 1 ₈ '-24x5/32'	1
:		62273	Starter button wire clamp		
	-		Starter cable and dash clip	No. 10-32x 56	. 2
				20 20 22 2165	- 9

BO

RUBBER MATS AND FELT PADS Illus. Part Per Description Specifications No. CO 83280 BO 84376 FRONT FLOOR MAT AND PAD COMPLETE..... 604046 Dash pad..... HORN The horn assembly is serviced by the Hudson Motor Car Co. All horn parts are to be ordered from the E. A. Laboratories Co., Brooklyn, N. Y. BZ 60666 BZ 62304 HORN ASSEMBLY... Horn bracket assembly..... INSTRUMENTS AND MOUNTINGS BO 79755 BO 79756 BO 81812 BO 81811 OIL PRESSURE GAUGE ASSEMBLY..... Ammeter assembly 1 Motor temperature indicator 1 Gasoline and oil level gauge assembly 1 Screw No. 8-32x3,16′ 8 Selector switch=gas and oil 1 Instrument lamp and socket assembly Use 6-8 volt, 3 € P, bulb 1 81811 70124 BO BO 81817 BO BO 81815 79601 Instrument lamp and socket assembly. Use 6-8 volt, 3 C. P. bulb Anchor clip—upper Anchor clip—lower Clinch nut Instrument frame and mounting attaching screw Instrument frame and mounting shakeproof lock— washer Instrument panel escutcheon plate Diat—instrument frame Base—instrument frame Base—instrument frame Glass—instrument frame Glass—instrument frame BO 79602 BO 70398 BO 18453 BQ 81818 83220 83221 81845 79757 BO

ACCESSORIES

The units listed below are usually termed accessories and are serviced by the manufacturer and its dealers. Parts or complete assemblies should be obtained direct from one of these.

BATTERY

The Electric Storage Battery Co., Philadelphia, Pa.

ELECTRICAL EQUIPMENT

Generator, starting motor, ignition coil and distributor-The Electric Auto-Lite Co., Toledo, Ohio.

SPEEDOMETER

Stewart-Warner Speedometer Corp., Chicago, Ill.

VACUUM TANK

Stewart-Warner Speedometer Corp., Chicago, Ill.

WINDSHIELD CLEANER

Trico Products Corp., Buffals, New York.

TOOLS

	BZ	64515	TOOL KIT ASSEMBLY.
415	BZ	63566	STARTING CRANK ASSEMBLY
111	GZ	11074	Wheel puller 1
		26557	Wheel puller screw
1954		29178	Jack.
11.		29179	Jack handle extension
1.1		63425	Oil con
+13		28620	Oil can holder
+ + +		22594	Spark plug and main bearing nut wrench
		60625	Eccentric adjusting wrench 1
		31149	Hub cap Wrench 1
		28333	Valve tappet and oil pump wrench.
+23	BZ	31361	Socket wrench wheel pilot

0.00	83	2000	ELECTROLOCK Pe	s
Illus No.	. 1	No.	Description Specifications Ca	
1400	RZ	63513	ELECTROLOCK ISSEMBLY	2
	BZ	70552	Screw-coil wires	ŧ
	BZ	70551	Shakeproof lockwasher—coil wire serew	i
2.17	BZ	70553 70563	Shakenrow lockwasher—gas and oil gauge wire	•
			screw	į
***	BZ BQ	64370 30734	Screw—coil wires Shakeproof lockwasher—coil wire screw Screw—gas and oil gauge wire. Shakeproof lockwasher—gas and oil gauge wire screw. Distributor post and base assembly. Clamp nut—electrolock to instrument panel	1
			RIGHT HAND DRIVE PARTS	
			FRONT AXLE—R. H. D.	
	cx	64276	FRONT AXI E ASSEMBLY	1
	BX	62708 62709	FRONT AXLE ASSEMBLY Steering arm—R. H. Steering arm—L. H.	1
			FRAME—R. H. D.	
:::		64456 62777	FRAME ASSEMBLY Bracket—stoplight switch.	1
			DRAG LINK-R. H. D.	
	cz cz	62745 62747	DRAC LINK ASSEMBLY	1
			GASOLINE TUBE-R. H. D.	
244	вZ	63367	TUBE ASSEMBLY—vacuum tank to gas tank	1
			PEDAL CONTROL-R. H. D.	
		63283	PEDAL CONTROL ASSEMBLY	i
- 1.4	BZ	62313	PEDAL BRACKET ASSEMBLY	i
111	BZ	61231	Clutch pedal.	1
	BZ	61.232	Brake pedal	ŀ
*	BZ	60707 60708	PEDAL CONTROL ASSEMBLY Clutch pedal lever PEDAL BRACKET ASSEMBLY Clutch pedal Brake pedal Pedal shaft Brake pedal stop pin	i
***		00,00		
			BRAKE CONTROL-R. H. D. AND L. H. D.	
			Export. These parts are used in addition to ones listed for domestic cars, page 27.	
11.	BZ	63245	Brake cross shaft bracket—R. H. D. only Nut—brake cross shaft bracket Bolt—brake cross shaft bracket Brake cross shaft and lever—L. H. D. Export only Brake cross shaft and lever—L. H. D. Export only Brake cross shaft and lever—L. H. D. only Clevis pin—cross shaft link. Clevis pin—cross shaft link. Rear brake release spring—R. H. D. only Cross shaft to rear idler rod—L. H.—R. H. D. only Cross shaft to rear idler rod—R. H.—R. H. D. only Cross shaft to rear idler rod clevis pin Cross shaft to rear idler rod clevis pin Rod—brake pedal to play link—R. H. D. only Hand brake lever to cross shaft link—R. H. D. only Hand brake lever to cross shaft link washer Hand brake lever to cross shaft link washer Hand brake lever to cross shaft link clevis pin. Brake cross shaft—R. H. D.	4
-4.0	BZ	905	Bolt—brake cross shaft bracket	4
	BZ		Brake cross shaft and lever-1., H. D. Export only	2
	BZ	7114	Brake cross shaft and lever taper pin	2 9
	BZ	63247 8683	Clasic pin-reset shaft link	í
	BZ	70301	Clevis pin—cross shaft link.	î
	BZ	63248	Rear brake release spring—R.H.D. only	2
	BZ	63249	Cross shaft to rear idler rod—L. H.—R.H.D. only	;
	BZ	63250 8683	Cross shaft to rear idler rod clevis pin	2
	BZ	70301	Cross shaft to rear idler rod clevis pin	2
	BZ	62764	Rod-brake pedal to play link-R.H.D. only	1
+		63251 6440	Fland brake lever to cross shaft link—K.H.D. only	2
		8683	Hand brake lever to cross shaft link cleris pin	i
	D7		Brake cross shaft=R.H.D.	2

			MOTOR		
Illus No.		art No.	Description	Specifications	Car
	вм	64501	PIPE ASSEMBLY—pump to union	111-4111-4111-411-411-411-411-411-41	7
			MOTOR CONTROL-R.	H. D.	
	BZ BZ BZ	60703 63409 60711 63376 63410	Accelerator pedal bracket Accelerator pedal shaft Accelerator lever spring Rod—accelerator Motor control wire clip assembly		1
			TRANSMISSION-R H	, D.	
	CT BT	62306 62310 62309 64495	TRANSMISSION ASSEMBLY Transmission case Transmission front bearing cap Clutch yoke		1
			HAND BRAKE LEVER-R	c. H. D.	
* 1 .		63597 62347	Hand brake lever		1
			STEERING GEAR-R.	H. D.	
17 E	CZZ CZZ BZZ BZZ BZZ BZZ BZZ BZZ BZZ BZZ	63274 63080	STEERING GEAR COMPLETE STEERING WHEEL ASSEMBLY. Nut—steering wheel. CASE AND GEARS COMPLETE Case. Worm and bearing assembly. Worm wheel Steering arm Case cover and frame bracket assembly. Housing and seal. Case cover (felt). Lower column bushing washer. Jacket tube and bushing assembly. Horn button retainer. Horn button retainer ring. Horn wire assembly. Insulator—horn, wire, lower. Case cover washer.		1 1 1 1 1 1 1 1 1 1 1 1 1 1 1 1 1 1 1
			RUBBER MATS AND FELT PAI FRONT FLOOR MAT AND PAD COMPLETE	OS—R. H. D.	1
111	CC	83281			
			TAIL LIGHT ARM—R.		-
	D 7	09969	Tail light away and license tag bracket	Control of the Contro	0 0000

DOVER BODIES

PANEL DELIVERY, EXPRESS, CANOPY, SCREEN CANOPY, CAB

BODIES COMPLETE

Carrier Co.			BODIES COMPLETE		D
Illus No.	. 1	Part No.	Description	Specifications	Per
	RO	12320	Body bolt—panel delivery Body bolt—panel delivery Body bolt nut—panel delivery Body bolt nut—panel delivery Shim—8 required cab, 12 all other models	7/16'-14*3'4'	6
	BO	12351	Body bolt—panel delivery	7/16'-14x4 %	. 2
	BO	70573	Body bolt nut-panel delivery	7/16'-14x3g'	12
	BO	70642	Body bolt nut-panel delivery	7/16'-14x6'4'	. 4
	BO	80472	Shim-8 required cab, 12 all other models	이 시간 그렇게 하는 것이다.	
	BO	12351	Body bolt	7/16'-14x4 \2'	. 2
	BO	70642	Body bolt		. 4
	BO	12351	Body bolt-express, canopy, screen canopy	7/16'-1484 52'	. 2
	BO	70642	Body bolt-express, canopy, screen canopy.	1/16 -14x6 %	12
	BO	70655 272	Body bolt—express, canopy, screen canopy	1 20x1 22	12
111	CO	84483	Colonial		î
		12320	Rolt-cab	7 (16'-14*3%'	8
***	во	70573	Shim—8 required cab, 12 all other models Body bolt Body bolt Body bolt—express, canopy, screen canopy Body bolt—express, canopy, screen canopy Body bolt—express, canopy, screen canopy Nut Cab complete Bolt—cab Nut—cab	7/16'-14x\%'	8
			FRONT SECTION		
	00	04400	Control dot comble		1
1000		84498 78924	Cowl and dash assembly	717171171717174717474766453	2
11.10		81281	U. S. belt finish panel shim Dash to bonnet lacing		
		18353	Rivet—dash to bonnet lacing		
- 111		84432	Rivet—dash to bonnet lacing Cowl quarter kick panel—R. H.		1
1000		84433	Cowl quarter kick panel—L. H. Screw (No. 10-32x); round head)		. 1
	BO	18470	Screw (No. 10-32x), round head		5
100	CO		Washer (No. 10 countersunk)	4-14-13-14-14-14-14-1-1	5
114	BO		Dash to bonnet hinge bracket		1
	BO	76390	Plate dash to rod tie rod	***********	1
4.6	BO	2352	Bolt	5/16 -24x1	. 1
	во	84376	Dash pad		
			COWL VENTILATOR		
	co	81415	Cover assembly		1
100	BO	81665	Weatherstrip		1
	BO		Cover hinge adjusting plate		2
	BO		Weatherstrip Cover hinge adjusting plate Screw Nut Rivet		4
11.0	BO		Nut	-20x square	2
6.414		70519	Rivet	5/16 x13/32	î
	BO		Hinge-R. H. on cowl		1
* * * *		81629	Hinge—L. H.—on cowl. Rivet	9 (4 (4) 4) 9 (4)	10 t
X (1.6)		18419	Rivet		. 1
* * *	BO		Control bracket	9 (16) 27 ()	3
***		70028	Rivet Drain pipe	3/16 X % truss nead	. 1
4 + 4		81641	Drain pipe		i
111		81669	Drain tube (rubber)		
	BO		Drain tube clip	N- 20-12-1-1	3
5/05/		18459	Nut—drain tube clip		3
+ + +		18479			
+ 4 9	BO		Ventilator handle		
	BO		Handle stud spring	1.5-0.16*	1
* * =	во		Clevis pin		2
		81644	Spring—cover to instrument panel		2
		82524	Spring clip		
	во		Spring clip screw		
202	во	12120	Spring clip screw nut		2
		1	FRONT PILLAR AND WINDSHIELI	PANELS	
	-	runerum i i i	Front pillar assembly		. 1
2.22	CO				
***	CO		Windshield belt finish panel. Windshield header finish panel assembly (lacque	2,	u i
	CO		Windshield neader finish panel assembly (lacque	W/1	ii i
	BO		Windshield belt finish panel retainer—R. H Windshield belt finish panel retainer—L. H		i
* * *	BO		Rear view mirror and bracket assembly—L. H.	, , , , , , , , , , , , , , , , , , ,	:: i
* * *	BO	84414	Kear view mirror and bracket assembly-L. H. L.	4	200 B

RO 78824 78825

INSTRUMENT PANEL Per Car Part No. Illus. Description Specifications Description Specifications Ci Instrument panel assembly—L. H. D. Instrument panel assembly—R. H. D. Steering gear cowl bracket—L. H. D. Steering gear column suspension bracket clamp Steering gear column suspension bracket Clinch nut Bolt 13/32*x1* Bolt 7,*16x1* Nut 7/16*-14x34* CO 83224 CO 83225 BO 79147 BO 79146 BO BO 79235 79238 70400 BO 70095 BO 304 BO 70573 WINDSHIELD COMPLETE AND FITTINGS Same as Essex Coach. WINDSHIELD VISORBiddle & Smart CAB SECTION DOORS Front door—complete—R. H. Front door complete—L. H. Front skeleton door—R. H. Front skeleton door—L. H. Door trimboard—R. H. Door trimboard—L. H. Door trimboard silencer—long Door trimboard silencer—short Door check strap Door check strap Screw No. 10-32x4/ CO 84415 CO 84416 CO 84495 CO 84496 CO 84422 CO 84423 BO 84485 BO 84486 BO 78595 DOOR LOCKS AND HANDLES Door lock assembly—R. H. Door lock assembly—L. H. Door outside locking handle—R. H. Door outside locking handle—L. H. Door key Door inside handle BO 84420 BO 84421 BO 84377 BO 84378 DOOR DOVETAILS AND BUMPERS BO 79946 BO 79228 BO 18458 BO BO BO BO BO BO 70399 18475 79150 79149 78994 78995 78596 BO 75152 DOOR GLASS AND CHANNELS 78808 BO 78724 BO 81535 BO 75261 BO 70028 70396 BO 78581 BO 78582 BO 78823

			DOOR WINDOW REGULATORS	
Illus No.	, 1	Part No.		er
	BO BO BO	79240 79241 77309 79308 79709 79294	Window regulator assembly—R. H. Window regulator assembly—L. H. Window regulator handle Window regulator handle pin Window regulator handle escutcheon spring. Window regulator handle escutcheon spring	2 2 2
			DOOR WEATHERSTRIPS AND TRIM RETAINERS	
	BO	79044 79043 84499 78987 78988	Door glass weatherstrip and retainer assembly—top—on door Door and quarter windowbelt weatherstrip and retainer assembly Door bottom trim retainer and weatherstrip assembly. Door trim retainer—R. H.—side Door trim retainer—L. H.—side	2 2 2
			DOOR WINDLACE	
	CO BO	84453 84454 84494 84493	Lock pillar windlace retainer assembly—R. H.	1 2 2
			DOOR FINISH STRIPS AND PANELS	
60	co	84457	Poor window finish moulding and weatherstrip assembly	2
			FINISH PANELS	
	co	84413 84430 84431 84455	Windshield leader finish panel assembly Door header trim board—R. H., Door header trim board—L. H., Door header inside panel assembly (lacquer)	1
			BODY SECTION	•
			PANELS	
	C0 C0	84402 84403 84404 84405 84439	Side panel complete R. H.—Panel Delivery	1 1 1
	CO	84440	Screen Canopy, Cab. Biddle & Smart. Rear corner assembly—L. H.—Express, Canopy, Screen Canopy, Cab. Biddle & Smart.	1
			Solver Carropy, Case	
			REAR DOORS	
	CO	84417 84418 84419	Rear door complete—R. H.—Panel Delivery	1
			SIDE SILLS AND FILLERS	
	C0 C0	84467 84468 84473 84474 84463	Side sill assembly—R. H.—Panel Delivery Side sill assembly—L. H.—Panel Delivery Sill wood filler—R. H.—Panel Delivery Sill wood filler—L. H.—Panel Delivery Side silf assembly—R. H.—Cab, Express, Canopy,	1
	со	84464	Screen Canopy Side sill assembly—L. H.—Cab, Express, Canopy,	1
44.6	čo	84471	Screen Canopy. Sill wood filler-R. H.=Cab. Express, Canopy.	1
***	CO	84472	Screen Canopy, Sill wood filler—L. H.—Cab, Express, Canopy, Screen Canopy,	1
	CO	75021 77333 80156	Sill Canchor bracket assembly Sill No. 2 anchor bracket assembly	1 1 1

FLOOR SECTION

***			I LOOK SECTION		Pe
Illus No.		art lo.	Description	Specifications	Ca
	CO	84400	Platform assembly	Biddle & Smart	
		84406	Floor strips—P.N.L.	Biddle & Smart	
		82308 75141	Battery cover assembly. Front floor board assembly-wood	A THE PARTY OF THE	
		80607	Floor board center-right	A SHARE STREET, STREET	
11	CO	84412	Folding seat assembly	Biddle & Smart	
		84451	Tool box assembly	Biddle & Smart	
0		83276	Partition board Folding seat floor mat	Biddle & Smart	10.15
111		79462	Toe plate assembly		
		76391	Front floor board-steel		
		81374	Toe board riser assembly—R. H. Toe board riser assembly—L. H.		
		83280	Mat and pad complete—L. H. D.		70
		83281	Mat and pad complete—R. H. D.		
			PILLARS AND BRACES		
	co	81078	Lock pillar-R. H.		
		81079	Lock pillar—L. H.		
+14		84441	Rear pillar	. Biddle & Smart	-
-	во	84443	Rear pillar supporting fron-Canopy, Screen Cano	Biddle & Smart	
	BO	84447	Rear pillar angle brace-Canopy, Screen Canopy	Biddle & Smart	
		SE684	Lock pillar to roof filler	Biddle & Smart	
10		84428 84429	Front hinge pillar to sill brace tapping plate. Front hinge pillar to sill brace tapping plate retains	or.	
	ВС	04420			
			TOP SECTION	Turner and the second	
-14		84438	Roof complete—Cab	Biddle & Smart	
- 4		844-08 844-37	Roof complete—Panel Delivery Roof complete—Canopy & Screen Canopy	Diddle & Smart	18
		84434	Side screen assembly—Screen Canopy	. Biddie & Stiller	
		84435	Front screen assembly-Screen Canopy		
-		84436	Rear screen assembly-Screen Carropy		
33	BO	84491	Rear screen bracket—R. H.—Screen Canopy Rear screen bracket—L. H.—Screen Canopy		
	BO	84492	Front curtain assembly—Canopy, Screen Canopy	Biddle & Smart	
	BO	84445	Side curtain assembly-Canopy, Screen Canopy	. Biddle & Smart	414
448	BO	84446	Rear curtain assembly—Canopy, Sereen Canopy		
++		84487	Front door drip moulding		
-		84488	Front door drip moulding filler Top deck material (cut to size)		
11		79849	Locktite binding, 1-3/16 wide (specify length)	. A.	rec

